



ROMGAZ

9M/Q3 2021 Results Group Overview

November 2021

Disclaimer



Romgaz Group (Romgaz or Romgaz Group or The Company) consists of SNGN Romgaz SA as parent company, Filiala de Înmagazinare Gaze Naturale Depogaz Ploieşti SRL (subsidiary owned 100% by Romgaz SA), Depomureş SA (40% owned by Romgaz SA) and SC Agri LNG Project Company SRL (25% owned by Romgaz SA).

This document was prepared by SNGN Romgaz SA for the presentation of the 9M/Q3 2021 Results (9M stands for the first 9 Months, Q3 for the 3rd Quarter).

This document is for your information only and all statements contained herein are related to intentions, assumptions and forecasts made by SNGN Romgaz S.A. or by its management. None of the information included herein shall be assumed as an invitation, an offer, a recommendation or an opinion expressed by SNGN Romgaz S.A. to subscribe, purchase or sell any securities. Also, this document and all information included herein shall not form the basis of any contract, investment decision or commitment whatsoever. This document and all information included herein shall not be treated as a consultancy or advice whatsoever.

This presentation is not an offer for sale of securities in the United States or any other jurisdiction. The Company's shares have not been and will not be registered under the US Securities Act of 1933 (the "Securities Act") or with any securities regulatory authority of any state or other jurisdiction of the US.

To the extent available, the industry, market and competitive position data contained in this presentation has come from official or third party sources. While the Company believes that each of these publications, studies and surveys has been prepared by a reputable source, the Company has not independently verified the data contained therein. Accordingly, undue reliance should not be placed on any of the industry, market or competitive position data contained in this presentation.

This presentation may include certain forward-looking statements, beliefs or opinions. No representation is made that any of these statements, beliefs or opinions will be achieved. There are a number of risks, uncertainties and factors that could cause actual results and developments to differ materially from those expressed or implied by these statements, beliefs or opinions. Past performance of the Company cannot be relied on as a guide to future performance.

This document does not purport to contain all information that may be necessary in respect of the Company or its securities and each person receiving this document should make an independent assessment.

Neither SNGN Romgaz S.A. nor its directors, management, employees and their consultancies can be held responsible for any losses or damages howsoever arising, directly or indirectly, from any use of this document or its contents.

All figures included in this presentation are rounded ("round to nearest" method).

Contents

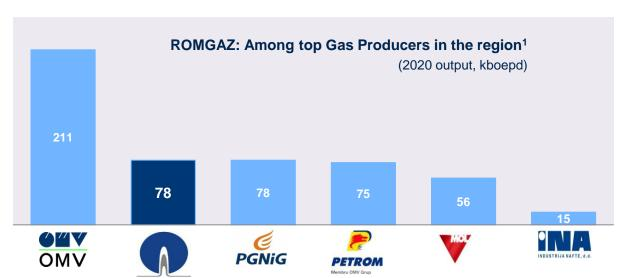


		page #
Gas market overview		4
ROMGAZ: Highlights		7
	amework applicable / Group developments in 9M / nst COVID-19 pandemic	
ROMGAZ: Group Overvi	iew	11
Main Activities		14
Financial Performance		23
Investments		26
Main Strategic Objective	ves / ROMGAZ Group Strategy 2021 - 2030	27
Dividend Distribution		32
Romgaz – Investment	Case	32
The Board		34
Shareholder Structure	and Stock Performance	35

Gas market overview

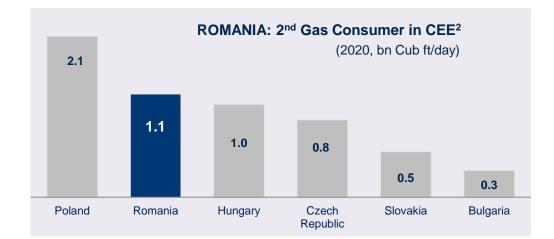


Romania: among TOP gas consumers & producers in the region



Source:

- ¹ Companies' reports, Romgaz computation, Petrom: Romania+abroad, OMV excluding Petrom.
- ² CEIC Data:



Natural gas - important clean source of energy.

In the region:

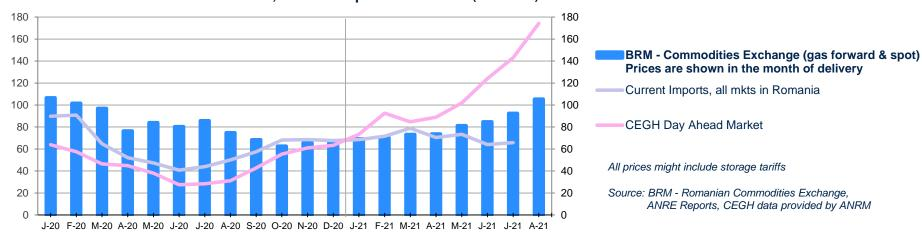
- ⇒ ROMGAZ important gas producer
- ⇒ ROMANIA among top gas consumers in CEE!

Gas market overview

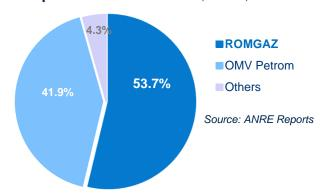


Romania: Prices on the Commodities Exchange 2020/2021, Market structure

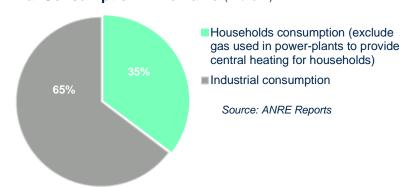
Natural Gas Prices on BRM, Current Imports and CEGH (RON/MWh)



Gas producers in Romania (7M/2021)



Final Consumption in Romania (7M/2021)

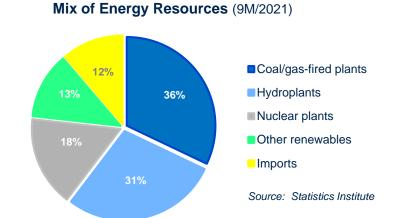


Gas market overview

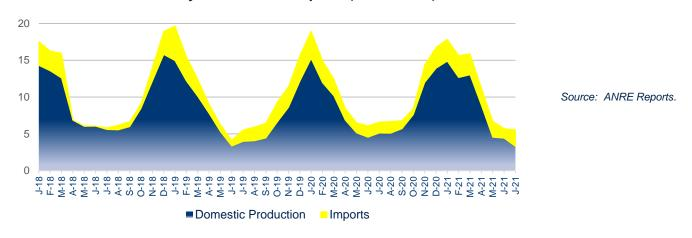


Romania: Total Gas consumption estimated higher y/y in 9M/2021

Total Natural Gas Consumption* (million MWh) 130 24 28 +3% y/y 65 90 93 0 2018 2020 9M/2021e 2019 * Including from underground storages Source: ANRE Reports, Romgaz estimate for 9M (imports n/a)



Seasonality of Gas Consumption (million MWh)



ROMGAZ Group: Highlights of events



Selected Events – relevant for our activity

August-September 2020

INVESTMENT:

Romgaz concluded a MoU with GSP Power SRL

BoD approved the establishment of Drobeta Turnu Severin branch within ROMGAZ

March 30, 2021

INVESTMENT:

BoD approved the biding offer to purchase all the shares issued by ExxonMobil, which holds 50% of the perimeter XIX Neptune Deep Water Zone.

April 1, 2021

STORAGE:

Storage tariffs are not regulated any more by ANRE starting 2021

New storage tariffs are set by Romgaz storage subsidiary

Sept 22, 2020

INVESTMENT:

Gov't prolonged by 6 years (2021-2027) the concession agreement for exploration/development/ exploitation in 8 perimeters, as agreed with ANRM (National Agency for Mineral Resources)

Sept 9/ July 9/ March 11, 2021 – Oct/Dec 2020

MANAGEMENT:

Sept: BoDs appointed with a 4month mandate / July: BoDs mandate prolonged by 2 months March: BoDs appointed with a 4month mandate / Oct-Dec 2020: BoD selection, mandates extension

June 18/24, 2021

INVESTMENT:

Termination of the contract for development of lernut project motivated by non-completion in time

GD no 669/2021 extends the deadline for commissioning of investments financed from the PNI

Oct 27, 2021

MANAGEMENT:

SGM approved to initiate the procedure of BoDs selection

Nov 4 / Nov 2, 2021

INVESTMENT:

SGM approved "The 2021-2030 STRATEGY" of Romgaz SA

BoD endorsed the acquisition of 100% of ExxonMobil E&P Romania Ltd (or 50% of operations in XIX Neptun Deep Block)

Dec 9, 2021

INVESTMENT:

ESGM called to approved the acquisition of 100% of ExxonMobil E&P Romania Ltd

SGM to approved EUR 325 mln loans to partially finance the transaction



ROMGAZ Group: Highlights regarding legislation

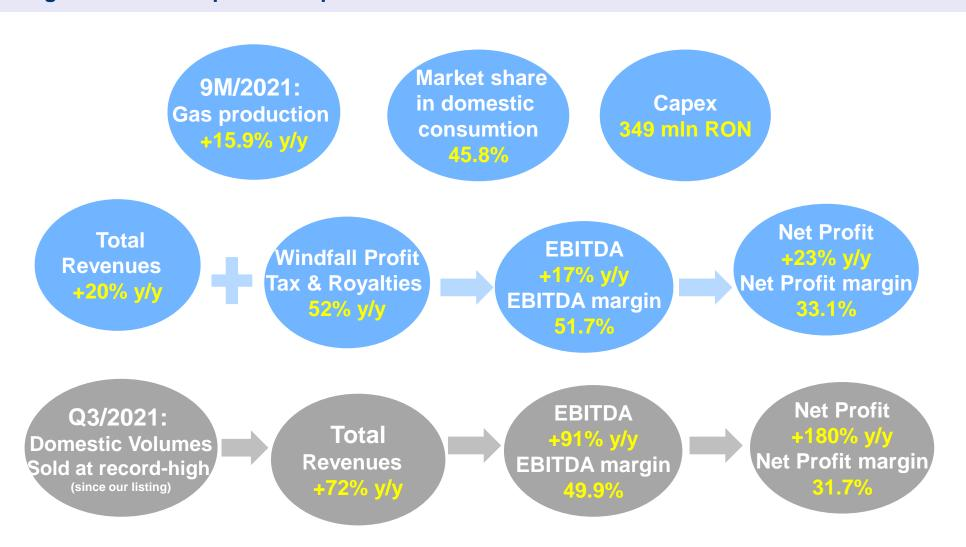
Fiscal framework in place - with impact on Group's operations

- GEO no. 106 / June 2020, ANRE Orders no. 143 and 144 / July 2020:
 - Large gas producers are required to offer on centralized markets around 40% of the previous year gas production, with a discount of at least 5% from the average price of the previous 60 days of the standardized products – <u>until end-2022</u>
- GEOs no. 1 / Jan 2020, no. 19 / March 2019 and no. 114 / Dec 2018 main provisions for the gas & electricity market include:
 - Regulated electricity prices for households: during May 2019 and until Dec 31, 2020;
 - Regulated gas prices for the volumes sold by gas producers to HHs and assimilated consumers, capped at RON 68/MWh – during May 2019 and <u>until June 30, 2020</u>;
 - For 2019 until early-Jan 2020: a 2% fee on gas and power revenues or on profit from resales, with deductions;
 - In 2019, dividend distribution of 35% of the end-2018 equity reserves, if distribution did not impact capex plan and was available as cash.
- Windfall profit tax includes an additional 80% tax on producers' gas additional revenues for the selling price portion exceeding RON 85/ MWh (since April 1, 2018).

ROMGAZ Group: Highlights for 9M/Q3 2021



Strong financial and operational performance



ROMGAZ Group: Highlights for 2020/2021



Safety Measures against COVID-19 pandemic to protect employees and business

We are a Strategic Company – business continuity and employees safety are priority

- "Working Group" established in March 2020, with the purpose to ensure employees' safety and business continuity and development
- Strong measures to ensure production and investments security
- ☐ Safety measures with possibility to be prolonged / amended / stopped if necessary
- Supporting vaccination of employees
- Efficient sanitary measures still in place
- ☐ Teleworking applied with flexibility within organization.

"Together for Romania" 2020-2021

Romgaz is involved and actively supports the fight against Covid-19 pandemic with the following main actions:

- ✓ Supports the Red Cross Romania financially and with an information and prevention campaign
- ✓ Financial aid for the Municipal Hospital Medias to equip the Intensive Care Unit
- ✓ Financial aid for the Emergency Clinic Hospital Sibiu to extend and develop the Intensive Therapy and Anesthesia Unit
- ✓ Financial aid for other Emergency Hospitals, such those in Alba, Slatina, Vaslui and Tg Mures
- ✓ Sponsorships amounted to RON 8.4 mln in total in H1 2021, and targeted health, education, social and sport activities – including anti-Covid support.

ROMGAZ: Group Overview



Major Producer and Supplier of Natural Gas, Operator of UGS in Romania



Gas Exploration, Production & Supply

- 8 exploration blocks (Romgaz 100% working interest) significant onshore and offshore exploration potential, important discoveries and enhancements made lately
- Among top gas producers in Romania (output of 3.7 bcm in 9M/2021, 4.5 bcm in 2020)
- Significant market share in the total gas supply in Romania.

Underground Gas Storage

- Working capacity: 2.77 bcm at end-September 2021
- Important investments to secure the gas supply
- Market share of 94% in Romania
- Regulated activity

Other activities

- Include wells workover and recompletions and special well operations, and also - technological transport and maintenance
- Support operations at Group level and third-party clients.

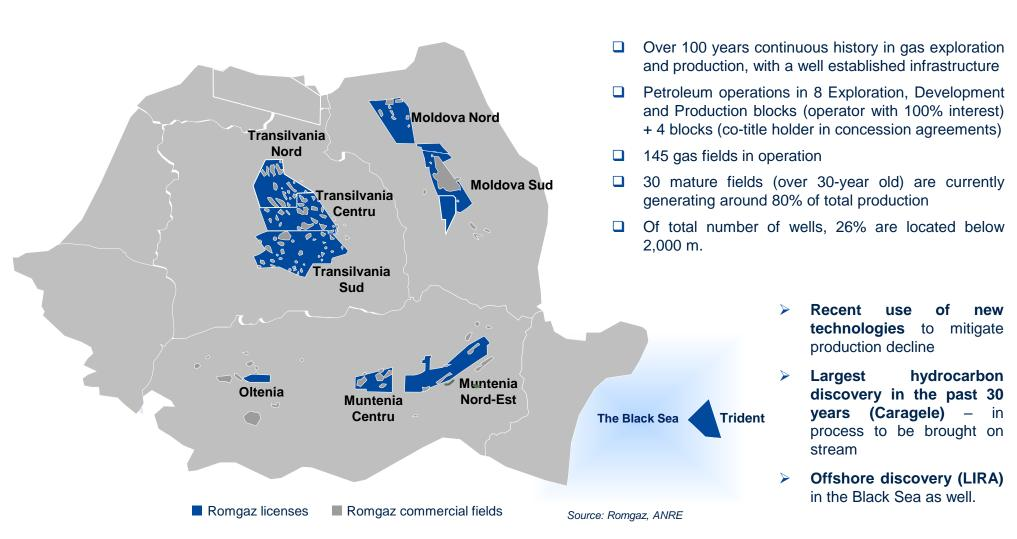
Electricity Production

- New power plant in construction (430 MW)
- Old power plant adjusted operations
- Market share of 1.7% in terms of production at 9M/2021.

Group Overview



Major Producer and Supplier of Natural Gas in Romania – general picture



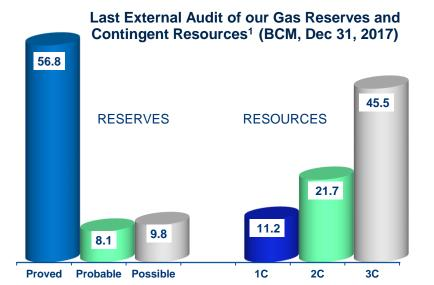
Group Overview



Significant portfolio of reserves and resources – Next independent audit

Reserves Replacement Ratios (RRR) (%)





☐ We assessed a RRR of 63% for 2020

- □ RRR is mainly due to revaluation of commercial fields (updates of reserves and resources assessment studies) and by completion of investments in infrastructure for commissioning production facilities that allowed new fields to be brought into production
- □ 2.3 BCM added to Contigent Resources in 2020.
- ✓ Recovery factors between 55-85% for most fields (90% in more mature fields)
- ✓ Maintaining and extending our gas reserves and resources represent a strategic priority!
- ✓ Diversification / improvement of the gas resources and reserves is achieved through: New discoveries + Enhancement of the recovery rate of the proved reserves

Next independent audit

☐ We launched the procedure for selection of an independent auditor of our gas reserves and contingent resources.

External audit prepared by DeGolyer&MacNaughton USA, as of Dec 31, 2017
 1C Contingent Resources include developed proved reserves with exploitation programme after Dec 31, 2042 (which is the expiration date for ongoing concessions)

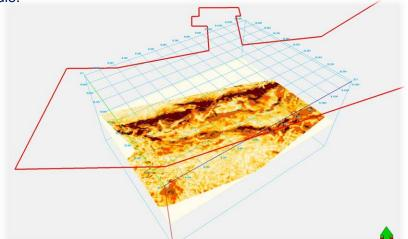
Exploration Activities

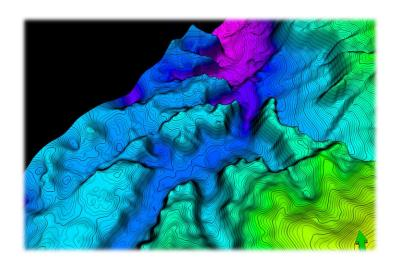


9M/Q3 2021: Current Development of our natural gas resources

9M/2021: We continue the efforts to add new resources and reserves to our portfolio:

- ☐ 1 well drilled and successfully tested with gas.
- □ 2 exploration wells abandoned: 1 from drilling and another 1 from testing.
- □ Drilling completed for 2 appraisal wells on Boteni accumulation, both wells tested successfully with commercial flow of gas and put in conservation until the start of production
- ☐ The "78 Rosetti" well successfully confirmed the appraisal target and continued the drilling operations for the exploration objectives, but due to a technical failure the well was partially abandoned and new preparations for sidetrack drilling are being made
- ☐ Drilling operations started for "**79 Rosetti" well** in September and continues on schedule.





In Oct, Gov't approved Romgaz's Addenda to Concession Agreements for 8 blocks, as negotiated with ANRM, to extend exploration with a 6-years period (during Oct 2021 - Oct 2027).

Romgaz: Oct/2021-Oct/2027 Minimum Working Commitment as agreed with the National Agency for Mineral Resources (ANRM)

Seismic activities	3D studies (km²)	1,000
	No. of wells	36
Drilling	Drilling (meters)	92,000
Total investment	195	

Exploration Activities



9M/Q3 2021: Current Development of our natural gas resources

ON-SHORE:

CARAGELE DEEP: Ongoing exploration efforts to unlock the full potential of the project, both in terms of exploration and evaluation of previously discovered resources.

Current stage:

- ☐ "79 Rosetti" well in drilling operations
- □ "78 Rosetti sidetrack" will resume drilling to secure the appraisal target and test it's flow potential.
- □ 5 wells are waiting for targets contingency confirmation and resuming of procedure to select the drilling contractor.

OFF-SHORE:

> TRIDENT BLOCK: 12.2% working interest

Current stage:

- ☐ Seismic reprocessing already contracted, work in progress.
- □ NAMR granted the exploration extension for Lira discovery resource evaluation program for a five years period, splitted in two stages, one mandatory and one optional, in order to justify development decision.

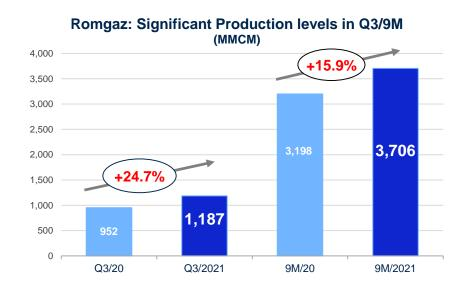
Overall:

- Concession Agreements in 8 onshore blocks for petroleum operations for 30 years, since Oct 1997
- Plus 1 petroleum agreement for offshore E&P in the Black Sea (with Lukoil).

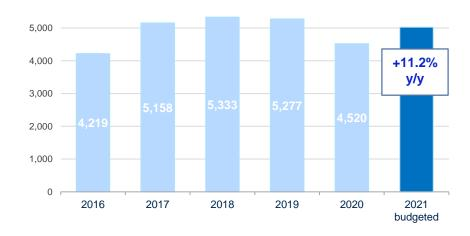
Natural Gas Production



9M/Q3 2021: Robust performance y/y, we consolidated production potential



Romgaz: Annual Production consolidated (MMCM)



9M/Q3 2021: Recovery continued

- ☐ Output in 9M higher by almost 16% y/y
- Output significantly up in Q3: +24.7% vs the same period of 2020.

Main investments included:

- ✓ 1 production well completed, 2 wells in drilling or drilling acquisition process
- ✓ 9 surface facilities finalized, other 21 in different stages
- Recompletion, reactivation and repairs for 120wells.

Good performance fueled by:

- Actions to optimize the wells operation by implementing efficient measures and using modern technique (e.g. to eliminate accumulated water, to monitor operation parameters such as pressure / flows, and minimal invasive technology for repair / intervention operations)
- Continuous and extended rehabilitation programmes in main mature fields
- Workover operations in low-flow wells or inactive wells
- Completion of investments to develop production and connect new wells, targeting: (a) previous discoveries to enter production/commercial stage, and (b) increase output in current blocks.

Gas Supply & Sales

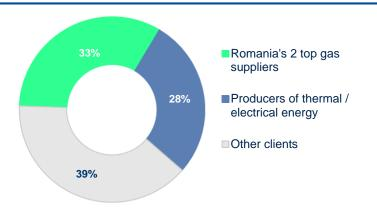


9M/2021: Significantly higher market share in domestic consumption

Romgaz: Market share in domestic consumption (%, MMCM)



Romgaz: Top Clients in our portfolio (quantities of gas sold, 9M/2021)



Portfolio breakdown reflects specific quarterly characteristics of gas demand

Imports

- Production delivered (incl 100% Schlumberger, deliveries to lernut/Cojocna), technological consumption, resold domestic gas
- Estimated Market share in Romania's gas supplies

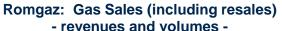
Sources: Romgaz estimates

- ☐ For 9M/2021 we estimate a market share of c. 45.8% improved with 8% compared to 9M/2020 due to higher gas volumes delivered
- ☐ We also hold a **strong market share in deliveries from domestic production** (53% estimated for H1 2021).
 - We enjoy a strong portfolio of clients
 - Our gas trading strategy aims to:
 - secure an optimal client portfolio
 - fulfill the domestic market demand
 - improve price flexibility.

Gas Supply & Sales



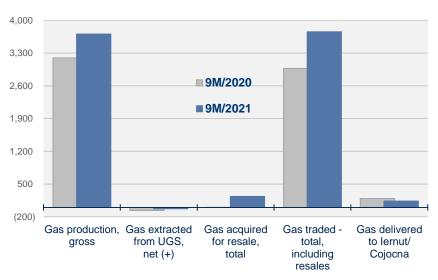
9M/Q3 2021: Domestic volumes sold - at record high since our listing, Strong gas revenues also





- □ Domestic Volumes Sold are at the highest level after our listing on the BVB - both in 9M and in Q3
- **9M/2021:** Revenues from gas sold (including gas acquired for resale) +25.6%, on total volumes traded +26.4% y/y
- □ Q3 alone: Revenues +85%, on volumes traded +34% compared to Q3/20, based on improved gas pricing
- ☐ We acquired a higher volume of gas for resale in 9M, of 235 mln m3 (compared to almost 0 in 2020)

Romgaz: Gas Chain Management (MMCM) to meet seasonality and demand

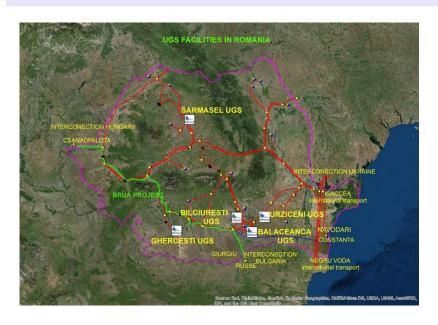


- Management of gas flow from production to clients is important
- ☐ Gas sales are generally peaking in Q1 and Q4
- Optimisation of our gas value chain is a priority
- ☐ We make continuous efforts to improve the gas sale strategy

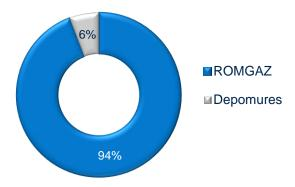




Romgaz Group: Romania's Largest Operator of UGS (Underground Storage) facilities



ROMGAZ Group UGS Market share



Romgaz Group: Underground Gas Storages at end – Sept 2021 - working capacities (mln cm/cycle) -						
Bilciuresti	1,310	Ghercesti	150			
Sarmasel	900	Balaceanca	50			
Urziceni 360						
Total Working Capacity: 2,770 mln cm						

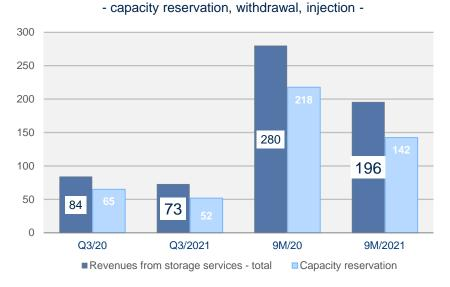
- Romgaz Group operates 5 storage facilities, with a total working capacity of 2.77 bcm (total capacity of 3.97 bcm) Depogaz Subsidiary
- □ Romgaz also owns 40% of Depomureş (0.30 bcm), a JV with Engie
- □ Storage activity not regulated any more by ANRE starting with April 1, 2021; royalties of 3% of operating revenues
- 25% ratio of working gas volume to annual consumption in 2020 at the upper half chart of European players; also, 102% ratio of stored volumes to the working volume in 2020
- □ Investment plans aim to extend the storage capacity and the extraction capacity in order to secure gas supply long-term.

Underground Gas Storage¹



9M/Q3 2021: Capacity Reservation provides high contribution

Romgaz: Revenue from Storage Services (million RON)



- 9M/2021: Total UGS revenues added RON 196 million to the top line (-30% y/y), with Capacity reservation revenues accounting for 73% of UGS revenues
- ☐ In Q3 alone, injection revenues were +45% y/y, reflecting higher activity in the period.

Romgaz: Storage tariffs (RON/MWh)



- ☐ Storage tariffs in force starting with April 1st, 2021 totaled 13.34 RON/MWh
- □ Capacity reservation activity generally provides the bulk of the UGS revenues (73% in 9M/2021).

STORAGE SEGMENT CONTRIBUTION in 9M/2021: 5% in Revenue and 2% in EBITDA (consolidated)

¹ Consolidated figures

Electricity Production & Trading



"GAS to POWER" Investment: Construction of a new power plant – Latest developments

Investment Overview

- o Gross electric power capacity: 430 MW
- Gross electrical efficiency at nominal load: 56.4%
- Max emissions: NOx 50 mg/Ncm, CO 100 mg/Ncm
- CCGT lernut benefits from a strategic positioning in the middle of the national electricity system
- Main roles: cover national power consumption by acting in the wholesale and balancing markets, ensure ancillary services to the national system, eliminate network constrains in NW Romania
- 25% of total eligible investment costs represent a nonrefundable financing from the National Investment Plan
- The plant consists of: 4 gas turbines + 4 recovery boilers for steam production with 3 pressure levels + 2 steam turbines

Latest Developments:

Construction contract - terminated on June 17, 2021

Contract concluded with TUV Romania in Feb/2021 for:

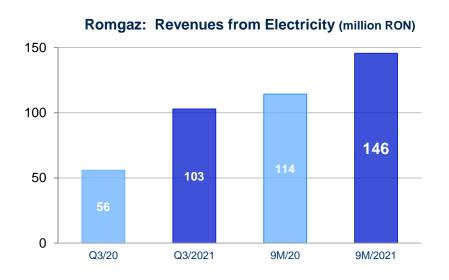
- Technical Report on completion status, that showed: <90% of works are completed, or 80% of the "turnkey project" (65-70% of total overall works, including works outside investment)
- Technical Specifications to acquire the remaining works.



Electricity Production & Trading¹

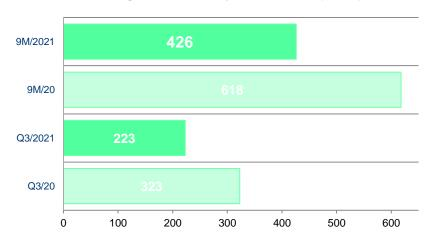


9M/Q3 2021: Higher revenues, on lower production of the old plant



- □ 9M/2021: We recorded Revenues from Electricity of RON 146 million, +27% y/y
- ☐ Q3 alone: Revenues +84%
- □ Evolution in 9M/Q3 is mostly linked to the electricity market demand and pricing, and gas allotted for energy production and related efficiency.





- □ 9M/2021: Energy production of 426 GWh, -31% y/y
- ☐ Overall lower installed capacity at the old power plant in order to make room for the new plant
- ☐ Only Unit #5 in operation (200MW) at lernut old power plant

ELECTRICITY SEGMENT CONTRIBUTION in 9M/2021: 4% in Revenue and 5% in EBITDA (consolidated)

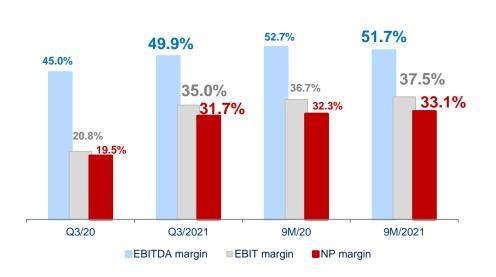
¹ Consolidated figures

Financial Performance¹



9M/Q3 2021: Robust Profitability rates, Q3 margins increased significantly

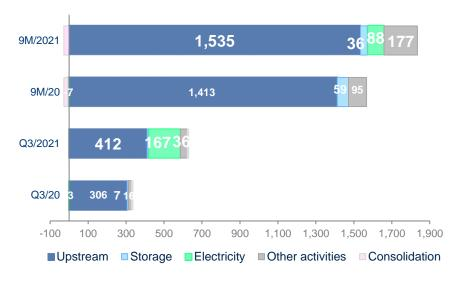
Romgaz Group: Profitability Rates are significant



■ We reported strong profitability margins in 9M/2021

□ In Q3 alone, all EBITDA, EBIT and NP margins exceeded the profitability rates reported in the same period of the previous year.

Romgaz Group: EBITDA by Segments (million RON)



- ☐ The bulk of Revenues and EBITDA is generated by our core segment Gas Upstream (Exploration & Production)
- □ In Q3, the Electricity Segment recorded a positive and strong contribution in EBITDA, due to improved market demand and pricing.

¹ All figures are consolidated





9M/Q3 2021: Top and bottom lines – at significant levels

Summary 9M/2021 (vs 9M/2020)

Revenues - total 3,497 million RON (\nearrow 20%) EBITDA 1,807 million RON (\nearrow 17%) Net Profit 1,156 mln RON (\nearrow 23%) EBITDA margin 51.7% (\searrow) NP margin 33.1% (\nearrow) No of employees (end period) 5,918 (\searrow)

Summary Q3/2021 (vs Q3/2020)

 Revenues - total
 1,246 million RON (₹72%)

 EBITDA
 622 million RON (₹91%)

 Net Profit
 395 million RON (₹180%)

 EBITDA margin
 49.9% (₹)

 NP margin
 31.7% (₹)

- ☐ **Higher Revenues in both 9M and Q3**, triggered by sales from our gas production
- Main tax expenses at 9M/2021 (included in "Other expenses") were higher by 52% y/y, split as follows:
 - o windfall profit tax RON 364 mln (9M/20: RON 335 mln)
 - o gas&UGS royalties RON 347 mln 9M/20: RON 133 mln)
- ☐ In 9M, Net Profit of RON 1,156 mln, +23% y/y
- ☐ In Q3 alone, Net Profit +180% y/y.

Million RON	2018	2019	2020	Q3/20	Q3/21	%ch	9M/20	9M/21	%ch
Revenues - of which	5,004	5,080	4,075	725	1,246	72%	2,918	3,497	20%
Gas production	3,978	4,280	3,293	547	797	46%	2,364	2,681	13%
Gas acquired for resale	217	101	16	3	223		12	304	
Storage	298	331	375	84	73	-13%	280	196	-30%
Electricity	297	146	189	56	103	84%	114	146	27%
Other services	189	185	176	29	35	18%	129	125	-3%
Other income	18	33	25	5	120		17	142	713%
Cost of commodities sold	(245)	(108)	(19)	(3)	(164)		(14)	(248)	
Changes in inventory	(32)	80	(16)	27	91		32	51	
Raw materials	(75)	(76)	(58)	(13)	(18)	34%	(42)	(54)	28%
Exploration expense	(247)	(2)	(27)	(6)	(0)		(25)	(1)	-97%
Headcount expense	(621)	(670)	(767)	(185)	(207)	12%	(540)	(567)	5%
Other gains and losses	(103)	8	(7)	1	(2)		(6)	26	
Impairment losses on trade receivables	(20)	(81)	18	5	0		7	27	
Associate's result share	1	1	1	0	1		0	0	
Other expenses	(1,409)	(1,552)	(1,158)	(228)	(443)	94%	(797)	(1,053)	32%
EBITDA	2,240	2,689	2,051	326	622	91%	1,539	1,807	17%
EBITDA margin	44.8%	52.9%	50.3%	45.0%	49.9%		52.7%	51.7%	
D&A	(708)	(1,452)	(672)	(175)	(186)	6%	(468)	(496)	6%
EBIT	1,532	1,237	1,379	151	436	189%	1,071	1,311	22%
EBIT margin	30.6%	24.3%	33.8%	20.8%	35.0%		36.7%	37.5%	
Net Interest income	53	38	48	13	12	-9%	36	38	8%
PROFIT BEFORE TAX	1,585	1,275	1,427	164	447	173%	1,107	1,349	22%
Income tax	(219)	(186)	(179)	(23)	(53)	132%	(165)	(193)	17%
NET PROFIT	1,366	1,090	1,248	141	395	180%	942	1,156	23%
Net margin	27.3%	21.4%	30.6%	19.5%	31.7%		32.3%	33.1%	

2019, 2020 restated; All figures are consolidated

Financial Performance



Strong B&S Structure

- At 9M/2021, total cash position amounted to RON 3,409 mln (cash, bank depos and govt's treasury bonds)
- Debt-free Balance Sheet at Sept 30, 2021.

Romgaz: Selected Cash Flow Items

Million RON	2019 restated	2020	9M 2020	9M 2021
Net profit for the period	1,090	1,248	942	1,156
Operating Cash Flow before Δ WC and Income tax	2,730	2,148	1,569	1,713
Movements in working capital	0	114	(79)	347
Net Cash flows from operating activities	2,432	2,037	1,298	1,893
Net Cash flows from investing activities	(1,027)	(1,477)	(341)	253
Net Cash flows from financing activities	(1,608)	(507)	(621)	(597)
Net change in cash and cash equivalents *	(203)	53	335	1,550

^{*} This line reflects only the change in "Cash and equivalent" (i.e. bank accounts with maturity lower than 3 months)

2019/2020 restated; All figures are consolidated

Romgaz Group: Selected Balance Sheet Items

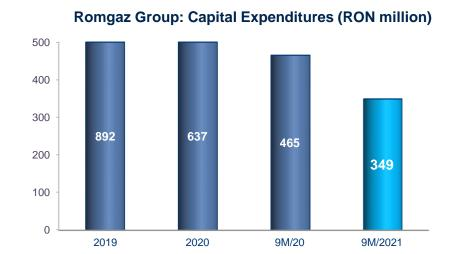
Million RON	Dec 31, 2018 restated	Dec 31, 2019 restated	Dec 31, 2020	Sept 30,2021
Total non-current assets, thereof	6,445	5,822	5,943	5,751
Property plant and equipment	6,280	5,543	5,613	5,434
Other intangibles	5	9	15	15
Investment in associates	23	25	26	26
Deferred tax asset	127	231	275	262
Other financial assets	10	5	5	6
Right of use assets	-	9	8	7
Total current assets, thereof	2,690	2,431	3,319	4,151
Inventories	246	311	245	286
Trade and other receivables	826	638	593	380
Other financial assets - govt securitie and bank depos (+3mo maturity)	s 881	1,075	1,996	1,443
Cash and equivalents	567	364	417	1,966
Other assets	169	42	68	74
Total assets	9,135	8,253	9,261	9,902
Shareholders' Equity				
Share capital	385	385	385	385
Reserves	1,825	1,587	2,252	2,927
Retained earnings	5,458	5,201	5,150	4,941
Total Shareholders' Equity	7,669	7,174	7,787	8,254
Non-current liabilities, thereof	670	511	812	884
Provisions	510	366	539	533
Deferred revenue	21	21	136	230
Retirement benefit obligation	139	115	129	113
Current liabilities, thereof	796	568	662	764
Trade payables	187	110	89	95
Contract liabilities	46	43	81	137
Current tax liabilities	68	64	60	64
Provisions	94	83	156	125
Total liabilities	1,466	1,079	1,474	1,648
Total equity and liabilities	9,135	8,253	9,261	9,902

Investments¹

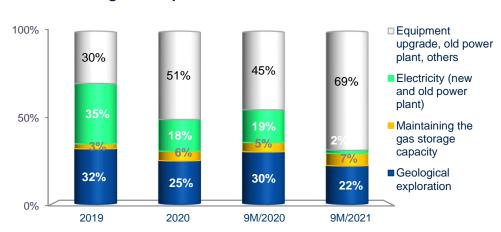


26

Capex – sanitary / market environment took the toll



Romgaz Group: Breakdown of Investments



□ ROMGAZ Group invested RON 349 million in 9M/2021, with the following main achievements:

- Exploration: we finalised 4 exploration wells, 5 wells are in drilling process or in preparation, 6 wells - in drilling acquisition, 28 wells - in other different stages
- Production: we finalised 1 exploitation well and 9 surface facilities (to put into production 10 wells);
 - 2 wells in drilling acquisition / preparation
 - 7 surface facilities in execution (to put into production 8 wells)
 - 14 surface facilities in other different stages
- Wells recompletion and repairs: for 120 wells
- Modernisation of storage equipment.

☐ Capex represented 54% of the budgeted level, impacted by:

- o decision not to enter the second phase drilling Lukoil association (drilling of 2 wells initially planned)
- delays generated by the COVID 19 pandemic
- reanalysis of the exploration portfolio, reconsideration of geological hypothesis
- delays in the acquisition process some acquisitions had to be relaunched as offers exceeded the budgeted levels
- $\circ\;$ delays in the supply of certain fixed assets
- o delays in obtaining land plots drilling authorizations
- postponed execution works for lernut project.
- ☐ Investments are financed from the company's funds, as well as from the National Investment Plan for the new power plant.

¹ Consolidated figures

Romgaz Group Strategy 2021-2030



Strategic Objectives – Headlines

1. We continue to develop the portfolio of resources focused on mitigating climate changes effects, centered on resilient hydrocarbons and on operational safety and reliability

- Minimum 10% reduction of carbon, methane and other gas emissions (10-10-10)
- Annual natural gas output decline below 2.5%
- > EBITDA margin between 25-40%

2. Electricity and energy with low CO2 emissions with large scale use of renewable energy sources, seeking opportunities on the hydrogen market and developing a portfolio of gas clients to complete such low CO2 emission energy

3. Digital transformation of the company and supporting innovations to approach new customer interaction methods, to increase efficiency and to support new development directions

Net zero CO₂ emissions by 2050!







Develop the gas resources portfolio - focused on climate changes, safety and reliability

Continue to develop the gas resources portfolio

→ focused on mitigating climate changes effects, resilient hydrocarbons, operational safety and reliability

Maximize the recovery factor of hydrocarbon reserves

Increase the onshore and offshore hydrocarbon resources and reserves portfolio

Currently: 16 commercial fields secure ~56.4 % of the annual production, structured by 9 projects; multidisciplinary teams; significant production expertise

TARGETS: Extend production period for mature gas fields; Reduce emissions and increase efficiency of gas production surface facilities.

- ✓ Technical, economic and mgnt strategies to maximize production and increase recovery factor of gas reserves on profitability basis
- ✓ Rehabilitation projects in mature fields
- ✓ Drill and streamline to production min 21 wells in undrained areas
- ✓ Annual gas production decline below 2.5%.

- □ Exploration-development-production activities in gas fields under concession
- □ OFFSHORE gas exploitation in the Black Sea / taking under concession of new gas blocks:
 - Neptun Deep Project acquisition of 50% of rights and obligations in XIX Neptun Deep block in the Black Sea from Exxon
 - Trident Project (12.2 % share of EX-30 Trident block





Develop the gas resources portfolio - focused on climate changes, safety and reliability

☐ Exploration-development-production activities in gas fields under concession

Exploration - currently 3 major projects (with current production and significant potential);

- ➤ Transilvania Project (blocks RG 01,02,03)
- ➤ Moldova Project (blocks RG 04,05)
- Muntenia-Oltenia Project (blocks RG 06,07,08)

TARGETS

- ✓ Over 50% annual RRR
- √ 59 exploration, appraisal and production wells
- Extension of existing capacities and construction of new surface facilities
- ✓ RON 1,900 million investments in exploration

Zonal studies to include re-evaluation of 3D geological models to identify new acumulations

- RG04 Moldova Nord Project High production potential, outlined in Sarmatian production units
 - · Assess and stream into production discoveries identified in the South area
 - We will drill min 3 appraisal wells and analyze the potential of some possible adjacent accumulations that could be integrated in the development concept of the area
- > RG06 Muntenia NE main projects:
 - Caragele Project Mesozoic (high depth, successful 3D seismic): drill over 20 exploration, appraisal and production wells, develop existing infrastructure and build new surface facilities.
 - Snagov Project: exploration appraisal activity in progress; construct surface infrastructure to stream into production wells that tested positive for hydrocarbons with commercial potential (over 800 thousand m3/day)





Sustainable Energy / Commercial Portfolio and Business Diversification

Electricity and Energy with Low CO2 Emissions

- Production of photovoltaic energy minimum of 180 MW capacities, a 60 MW solar park to be operational by the end of 2023
- Assess the feasibility to construct new gas-fired power plants including use of green energy and hydrogen (possible locations Halânga, Mintia, Constanța) subject to secure financing / access grants
 - Assessment of feasibility and implementation of power plants projects (greenfield or brownfield) by Romgaz or in partnership(s)
- > Assessing the feasibility to book capacity in gas-fired power plants, with Romgaz keeping the title on natural gas and on resulting electricity;

Business Diversification

- > Green/brown field projects in the distribution sector
- Methanol and olef production units, potentially in partnerships (with opportunity / feasibility studies)
- > Gas to Power projects to exploit marginal/isolated natural gas reservoirs
- ➤ **Hydrogen production** for the use of final customers (assessment and feasibility studies), potentially in partnerships

Commercial Portfolio Diversification and Market Share Increase

Increase domestic market share by min 3% by 2025 to maximize the added value

- Attract large end-customers in the wholesale market:
- Access retail clients in the supply market
- Develop the trading activity

Regional sale of products: 2 offices in EU neighboring countries, to develop energy trading activity





Romgaz Group Strategy 2021-2030

Decarbonization Policy / Digital Transformation of the Group / Social Responsibility

Decarbonization Policy

Min 10% reduction of carbon, methane & other gas emissions by 2030 (10-10-10, vs 2020)

- Implement a Nox emissions management system, incl. reducing gas emissions during well testing operations
- Electrically-driven drilling rigs, use of flow-back closed systems at technological well groups
- Reduce flare gas through methane capture systems and methane added value solutions
- 10% reduction of technological gas consumptions
- Modernize equipment and facilities, sustainable gas production
- Energy with low CO2 emissions, seek opportunities on the hydrogen market
- Assess the feasibility to inject CO2 in depleted gas reservoirs to secure future carbon storage services

NetZeRomGAZ in our business - to reach net zero CO2 emissions by 2050

Digital transformation of the Group

Management, control and automation of production infrastructure to optimize equipment operation under safe and reliable conditions, with low environment impact

- SCADA the project will implement a centralized system real time monitoring, control and reporting
- Extended data network capacity and diversified electronic services

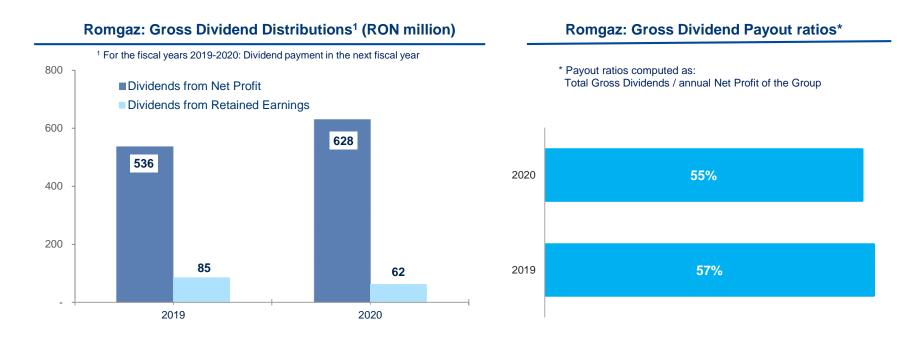
Social Responsibility Engagement

Win-Win relationships with the market and social environment





Dividends paid in 2021: SGM in April approved a gross dividend of RON 1.79 /share



- ☐ Majority state-owned companies are required to distribute at least 50% of the annual NP in the form of dividends to recorded shareholders
- ☐ The annual SGM held in April approved a total Gross Dividend of RON 1.79 / share (of which: RON 1.63 from the 2020 NP and RON 0.16 from reserves) registration date was June 8 (ex-date: June 7)
- ☐ For the 2020-2025 period, the "The Investment and Development Programme" indicates a 50% distribution level

Romgaz Group – Investment Case



Why to invest in Romgaz shares

➤ Operational excellence / robust margins	EBITDA margin of 52%, EBIT margin of 38% and Net Profit margin of 33% at 9M/2021
Minimum dividend payout ratio required is 50%	Gross Dividend payout ratio of 55% for 2020 (computed as Total Gross Dividends per 2020 Net Profit of the group). Minimum required level is 50%.
➤ Net cash reserves	We recorded total cash&equivalent of RON 3.4 bn at Sept 30, 2021 Cash ¹ / Mktcap = 25% (share price on Nov 11, 2021)
Among top gas producers in Romania and one of the largest in the region as well	Favorable market share in terms of gas production in Romania Main operator of the Underground Gas Storages in Romania Holder of large gas reserves among European countries
> Strong base of gas reserves in Romania	We intend to continue to develop our gas resources portfolio (average RRR of 60% during 2016-2020)
Diversification of investment projects	We are now building a new power plant to strengthen position on the electricity market; also we plan to diversify our investment portfolio in order to increase profitability
Romgaz Strategy for 2021-2030 - approved by the SGM	Romgaz Strategy for 2021-2030 includes a sustainable increase of added value for the company, employees and shareholders
> Strong management team, skilled workforce	Management team has significant expertise in the sector, headcount is strongly committed

¹ considering all cash equivalents at Sept 30,2021, consolidated figure



The Board of Romgaz SA: Balanced Team of Professionals

Dan Dragos Dragan

BoDs Chairman

Dan Dragos Dragan – re-appointed by the SGM held on September 9, 2021, with a 4-months mandate. Expertise of Mr. Dan Dragos includes top positions such as CEO/Country Manager of Repower Furnizare Romania (2007-2017), Executive and Trading Manager of Petprod (2005-2007), State Secretary within the Ministry of Economy, Energy and Business Environment since 2020.

Also, he holds a Bachelor of Economy Degree issued by A.S.E. Bucharest.

George Sergiu Niculescu

George Sergiu Niculescu – re-appointed by the SGM held on September 9, 2021, with a 4-months mandate.

Experience of Mr. George Sergiu Niculescu includes different positions such as Manager of S.C. CDG S.R.L.(2020-2021), Commercial Manager of S.C. Covasna Estival 2002 (2012-2019), Manager of S.C. OMB Group Invest S.A. (2015-2019), and State Secretary within the Ministry of Economy, Energy and Business Environment since 2021.

He holds an MBA in Entrepreneurship and Business Administration in Energy.

Nicolae Bogdan Simescu

Nicolae Bogdan Simescu – re-appointed by the SGM held on September 9, 2021, with a 4-months mandate.

His experience includes different positions within S.N.G.N. Romgaz S.A. such as Head of Rehabilitation projects (2015-2020) and Engineer (2005-2015),.

He holds a Master Degree in Company Management and Marketing Strategies and Policies.

Gheorghe Silvian Sorici Independent

Chairman of the Audit Committee and of the Nomination and Remuneration Committee

Gheorghe Silvian Sorici – reappointed by the SGM held on September 9, 2021, with a 4-months mandate.

Mr. Gheorghe Silvian Sorici was previously CEO of COVTEX-FEIZY (1999-2006), and Manager and ITAD Project Manager of S.C. SOBIS Solutions S.R.L. (since 2006). Also, he holds a Bachelor Degree in Economy issued by Craiova University.

Marius Aristotel Jude CEO of Romgaz

Marius Aristotel Jude – reappointed by the SGM held on September 9, 2021, with a 4-months mandate.

months mandate.

Expertise of Mr. Marius Aristotel
Jude includes the positions of
Board member of Romgaz (during
2016-2017 and 2018-2019),
Secretary of State for the Ministry
of Energy (2015- 2017), Board
member of Depomures S.A. (20102014) and of Amgaz S.A. (20092015). He also had various
management positions in S.N.G.N.
Romgaz S.A.
He holds an MBA in Company

Management.

Manuela Petronela Stan Olteanu

Manuela Petronela Stan Olteanu – reappointed by the SGM held on September 9, 2021, with a 4-months mandate.

Expertise of Ms. Manuela Petronela Stan Olteanu includes top positions such as Chairperson/BoDs member in Romgaz (since mid-2019), in the Black Sea Offshore Oil&Gas Regulator ACROPO (since 2018), Conpet and Hidroserv (2017-2018), Powerplant Midia (since 2017), Electrocentrale Group and Electrocentrale Bucuresti (2017). Also, she held top positions with the Romanian Government and AVAS.

She holds a Master Degree in Advanced

Civil Law and Civil Procedure Law.

Balazs Botond

Chairman of the Strategy Committee

Balazs Botond – re-appointed by the SGM held on September 9, 2021, with a 4-months mandate.

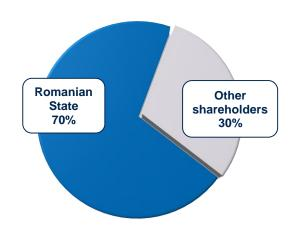
Mr. Balazs Botond previously held position such as Head of Legal Department of S.N.G.N. Romgaz S.A.(since 2019), Legal counsellor (2011-2019). He is also Board member of S.C. Meditur S.A. (since 2018) and of S.C. ECO-SAL S.A. (since 2016).

He holds a Master Degree in Private Law Institutions.



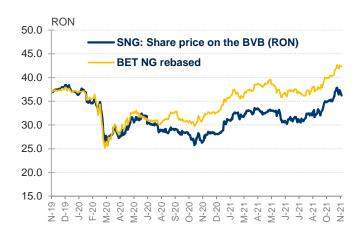


Romgaz: Among blue-chips on the domestic capital market



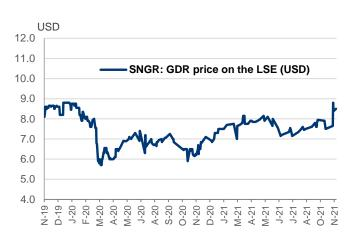
12-Month: Share Price Performance on the BVB					
Period	Min (RON)	Max (RON)			
Q4/20	25.75	28.55			
Q1/21	28.35	33.20			
Q2/21	30.20	33.60			
Q3/21	30.50	35.00			

12M Total Traded Value (Q4/20 - Q3/21): 614 million RON or 0.5 million EUR/day



- □ Shareholding structure: the Romanian State (Ministry of Energy) majority shareholder **70%**, Free Float **30%** (shares traded on the BVB and GDRs traded on the LSE)
- □ Romgaz ranks the 3rd largest domestic stock traded on the BVB*) mktcap of EUR 2.8 bn
- The 6th most traded stock on the BVB **)
- ☐ Included in BVB's main indices (weighing 27% în energy and utilities BET-NG index, and between 8%-12% in BET, BET-XT, BET-TR, ROTX)
- ☐ Included in main global indices with allocation on Romania (such as FTSE, MSCI, S&P, STOXX, Russell Frontier).

Total no of shares: 385.42m



^{*)} BVB Monthly Report (Oct/2021)

^{**)} Based on the trading price on Nov 11, 2021, and on BVB's latest 12M trading statistics



THANK YOU FOR YOUR ATTENTION !



ROMGAZ Investor Relations

E-mail: <u>investor.relations@romgaz.ro</u>

IR: Manuela Ogrinja, CFA Alexandra Posea

Mihnea Dinescu

Capital Market: Adina Camelia Stefanescu, MBA

Simona Banea Cristina Hulpus Anca Deac

Homepage: www.romgaz.ro



Financial Calendar - 2021

Aug 13: Release of H1/Q2 2021 Financial Results

Aug 16: Conference call with financial analysts and investors

Nov 12: Release of 9M/Q3 2021 Financial Results

Nov 15: Conference call with financial analysts and investors

