

Q1 2023 Earnings Presentation

Romgaz Group Overview

https://www.romgaz.ro/en/summary-results-and-presentations-investors

May 12, 2023

Romgaz Group (Romgaz or Romgaz Group or The Company) consists of SNGN Romgaz SA as parent company, Filiala de Înmagazinare Gaze Naturale Depogaz Ploiești SRL (subsidiary owned 100% by Romgaz SA), Depomureș SA (40% owned by Romgaz SA) and Romgaz Black Sea Limited (100% owned by Romgaz).

This document was prepared by SNGN Romgaz SA for the presentation of the Q1/2023 Results (Q1 stands for the 1st Quarter).

This document is for your information only and all statements contained herein are related to intentions, assumptions and forecasts made by SNGN Romgaz S.A. or by its management. None of the information included herein shall be assumed as an invitation, an offer, a recommendation or an opinion expressed by SNGN Romgaz S.A. to subscribe, purchase or sell any securities. Also, this document and all information included herein shall not form the basis of any contract, investment decision or commitment whatsoever. This document and all information included herein shall not be treated as a consultancy or advice whatsoever.

This presentation is not an offer for sale of securities in the United States or any other jurisdiction. The Company's shares have not been and will not be registered under the US Securities Act of 1933 (the "Securities Act") or with any securities regulatory authority of any state or other jurisdiction of the US.

To the extent available, the industry, market and competitive position data contained in this presentation has come from official or third party sources. While the Company believes that each of these publications, studies and surveys has been prepared by a reputable source, the Company has not independently verified the data contained therein. Accordingly, undue reliance should not be placed on any of the industry, market or competitive position data contained in this presentation.

This presentation may include certain forward-looking statements, beliefs or opinions. No representation is made that any of these statements, beliefs or opinions will be achieved. There are a number of risks, uncertainties and factors that could cause actual results and developments to differ materially from those expressed or implied by these statements, beliefs or opinions. Past performance of the Company cannot be relied on as a guide to future performance.

This document does not purport to contain all information that may be necessary in respect of the Company or its securities and each person receiving this document should make an independent assessment.

Neither SNGN Romgaz S.A. nor its directors, management, employees and their consultancies can be held responsible for any losses or damages howsoever arising, directly or indirectly, from any use of this document or its contents.

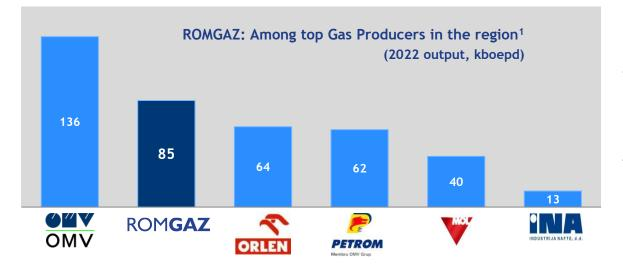
All figures included in this presentation are rounded ("round to nearest" method).

	page #
Gas market overview	4
ROMGAZ: Highlights	7
Main events / Fiscal framework applicable / Group developments in Q1/ 2023	
ROMGAZ: Group Overview	10
Main Activities	13
Financial Performance	23
Investments	26
Main Strategic Objectives / ROMGAZ Strategy 2021 - 2030	27
Dividend Distribution	32
Romgaz - Investment Case	33
The Board	34
Shareholder Structure and Stock Performance	35

Gas market overview

ROMGAZ

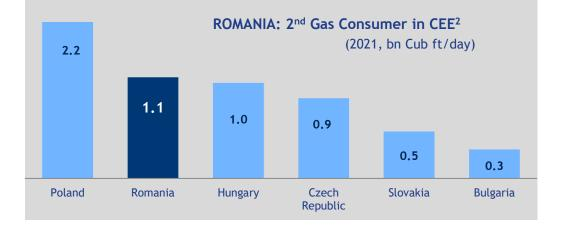
Romania: Among TOP Gas Consumers & Producers in the Region



Sources:

¹ Companies' reports, Romgaz computation; Petrom: Romania+abroad, OMV excluding Petrom, PGNIG's acquisition by Orlen to boost reported production in 2023.

2 CEIC Data;

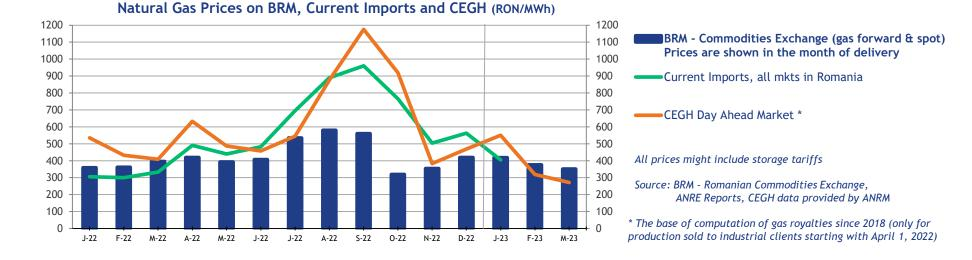


	ural ergy.	gas	-	import	ant	clea	an	source	è	of
ln t	he re	gion:								
\Rightarrow	RON	GAZ	- iı	mporta	nt ga	as pr	odu	icer		
⇒	ROM CEE		-	among	top	gas	cor	nsumer	ſS	in

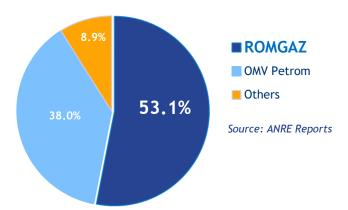
Gas market overview

ROMGAZ

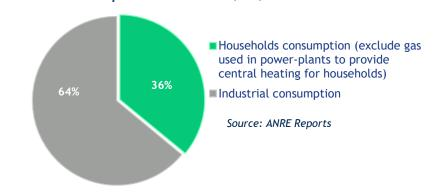
Romania: Prices on the Commodities Exchange 2023/2022, Market Structure



Gas producers in Romania (2022)



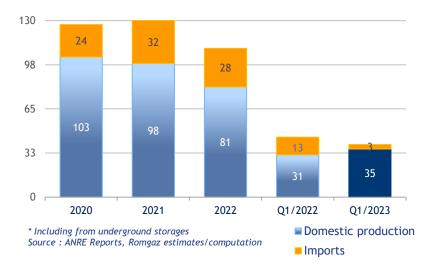
Final Consumption in Romania (2022)



Gas market overview

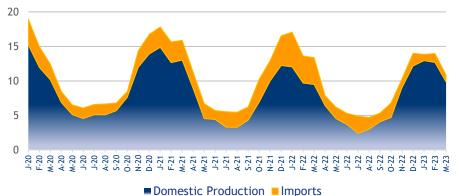
Romania: Total Gas consumption estimated lower by 12% y/y in Q1/2023

Coal/gas-fired



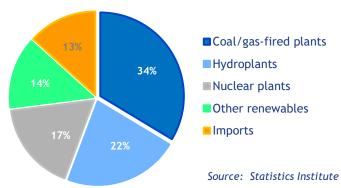
Total Natural Gas Consumption* (million MWh)

Seasonality of Gas Consumption (million MWh)



plants Hydroplants 2022 Nuclear plants 2021 Other renewables Production - total Imports Energy Resources total 65 10 15 20 25 30 35 50 55 60 5 45

Mix of Energy Resources (2022)



Energy Resources (million MWh)

ROMGAZ

ROMGAZ Group: Highlights of events

Selected Events - relevant for our activity

Dec 2021 / April 2022

INVESTMENT:

Dec 10: SGM approved EUR 325 mln loans to partially finance the transaction

April 28: ESGM approved the acquisition of 100% of ExxonMobil E&P Romania Ltd

March-June 2022

FINANCING CONTRACT:

March 30: Romgaz signed a loan agreement with Raiffeisen Bank for EUR 325 million to partially finance the acquisition of 50% of Neptun Deep Project June 28: Parties agreed BCR to join the loan agreement

June 2, 2022 INVESTMENT

Completion of an important investment objective within the priority onshore Snagov Project: Cosereni Gas Dehydration Plant has been put into operation - an investment of RON 31 million

February 3, 2023

Gas deliveries - SOCAR:

Romgaz and SOCAR Trading signed a new individual contract for gas deliveries from Azerbaijan to Romania, of up to 1 bcm until March 2024; the contract will enter in force on April 1, 2023

May / August 2022

INVESTMENT - Neptun Deep: May 3: Romgaz signed the Share Sale and Purchase Agreement with ExxonMobil Exploration and Production Romania Ltd for the acquisition of 50% of Neptun Deep August 1: Romgaz completed the transaction

July 12, 2022

INVESTMENT - lernut plant:

Government decision 834/2022 extends the commissioning period of investments financed from the NIP until Dec 21, 2023, and the reimbursement period until June 30, 2024 March 16, 2023 MANAGEMENT: The SGM appointed the BoDs with a 4-year mandate

April 3, 2023

INVESTMENT - lernut plant:

Romgaz and Duro Felguera signed the Procurement Contract to complete the works and commission the new power plant

May 10, 2023 INVESTMENT - Iernut plant: SGM approved the Settlement Agreement between Romgaz and Duro Felguera.

Fiscal framework with impact on Romgaz Group's operations in 2022/2023 - Highlights

• GEO no 27/2022, GEO no 119/2022, and Law no 357/2022 - regarding measures applicable to the energy & gas markets staring with April 1st, 2022, and change of norms in the energy market.

Gas producers - main provisions applicable include:

- REGULATED selling prices: during April-August 2022 150 RON/MWh for the gas sold to suppliers of HHs (households), and 250 RON/MWh for the gas sold to suppliers of/or directly to heat producers for the production of thermal energy for HHs; during Sept 2022 March 2025 150 RON/MWh for both categories (for heat producers to ensure HHs consumption during winters), and maximum 100 RON/MWh for the gas transferred to the Electricity Segment;
- Windfall profit tax: Revenues from the gas sold to HHs and assimilated clients are exempted from the windfall tax;
- Royalties: Royalties owed for the gas produced to be delivered at regulated prices are based on these prices (instead of CEGH prices, as computed for industrial consumers).

Gas suppliers have CAPPED selling price levels for some end-clients: max 0.31 RON/kWh for HHs, and 0.37 RON/kWh for industrials with a previous-year consumption < 50,000 MWh, for power plants and industrial parks.

Gas storage: mandatory for suppliers/ heat producers to secure the maximum between 30% of consumption of final clients during Nov 2023 - March 2024 and 90% of the underground storages' capacity.

Energy: pricing norms until end-March 2025 + an 80% windfall profit tax until end-Aug 2022.

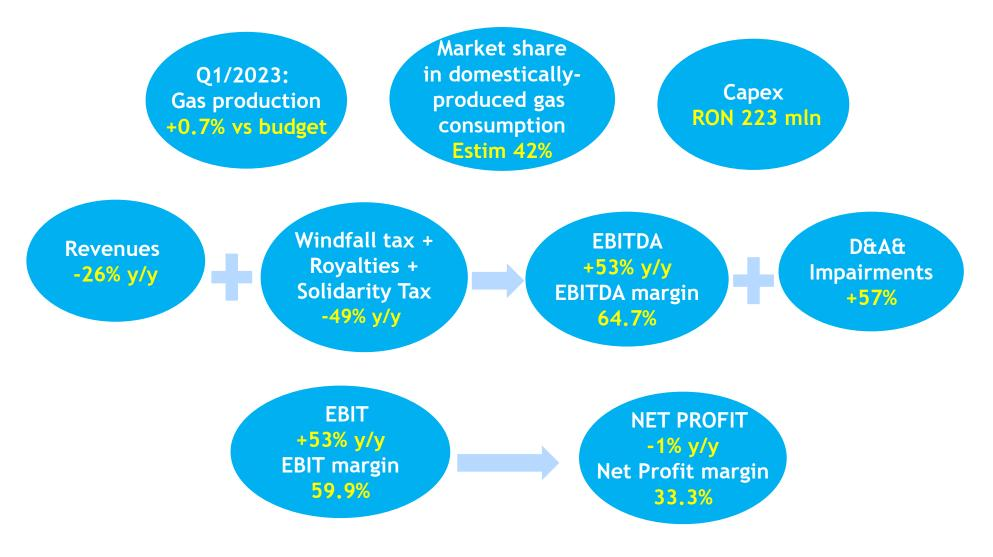
The Energy Transition Fund: contributors include energy producers (Sept 2022 - March 2025), and energy/gas traders on the engross markets (Sept 2022 - Aug 2023).

- GEO no 186/ Dec 2022: for the 2022-2023 fiscal years, a Solidarity Contribution of 60% is applied to the portion of the annual Gross Profit that exceeds by 20% the average recorded over 2018-2021.
- Gas producers: the GRP (Gas Release Program) during July 2020 March 2022, and Jan 2023 Dec 2024 ANRE Orders no 143, 144 / July 2020: GRP - large gas producers are required to offer c.40% of the previous year gas output on centralized markets, with a 5% min discount from the previous 60-days average price of standardized products.

ROMGAZ Group: Highlights of results for Q1/2023

ROMGAZ


Solid Operational and Financial Results, Substantial Profitability Rates



ROMGAZ: Group Overview

ROMGAZ

Top Producer and Supplier of Natural Gas, Operator of UGS in Romania



Other activities

- Include wells workover and recompletions and special well operations, and also - technological transport and maintenance;
- Support operations at Group level and third-party clients.

Gas Exploration, Production & Supply

- 8 exploration blocks (Romgaz 100% working interest) significant onshore and offshore exploration potential, important discoveries and enhancements made lately;
- Top gas producer in Romania (output of 1.24 bcm in Q1/2023);
- Significant market share in the total gas supply in Romania.

Underground Gas Storage

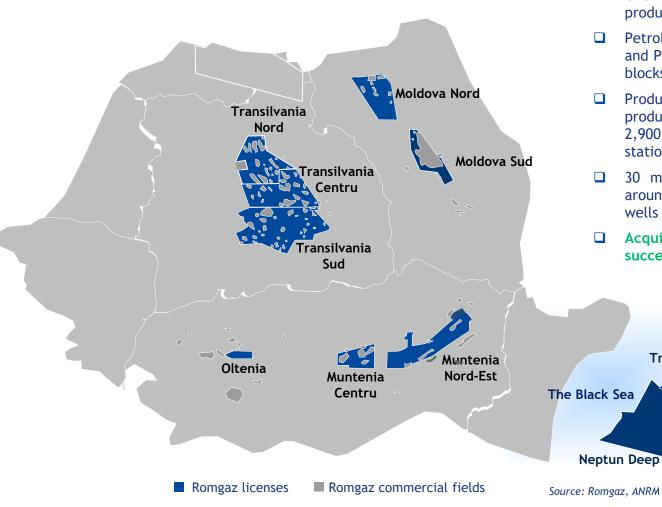
- Working capacity: 2.77 bcm at end-March 2023;
- Important investments to secure the gas supply;
- Market share of 94% in Romania;
- Regulated activity.

Electricity Production

- New power plant in construction (430 MW);
- Old power plant adjusted operations;
- Market share of 2.05% in terms of production in 2022.

Group Overview

Major Producer and Supplier of Natural Gas in Romania - Headlines



- Over 100 years history in gas exploration and production, with a well-established infrastructure;
- Petroleum operations in 8 Exploration, Development and Production blocks (operator with 100% interest) + 4 blocks (co-title holder);
- Production in 137 gas fields, and experimental production in 13 fields; Around 2,900 production wells, 2,900 technological installations, 16 compressor stations, 64 dehydration stations;
- 30 mature fields (over 30-year old) are generating around 80% of total production; 26% of total number of wells are below 2,000 m;
- Acquisition of 50% of Neptun Deep in the Black Sea successfully completed on Aug 1st, 2022.

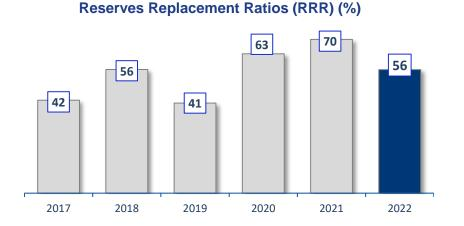
Trident

- Recent use of new technologies to mitigate production decline;
- Largest hydrocarbon discovery in the past 30 years (Caragele - in production since 2009). Production from deep Mesozoic targets starting with 2019, and new discoveries in process to be brought on stream;
- Offshore discovery (LIRA) in the Black Sea as well.

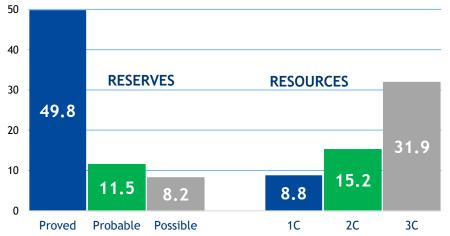
Group Overview

ROMGAZ

RRRs, Strong Portfolio of Resources and Reserves - the latest Independent External Audit



External Audit of our Gas Reserves and Contingent Resouces - Dec 31, 2021 (bcm)



□ 2022: RRR of 56%

- □ RRR is influenced by the improvement of the final recovery factor, by promoting probable and possible reserves, and by investments in the infrastructure necessary to stream new exploration discoveries in experimental production.
- ✓ Diversification / improvement of the gas resources and reserves is achieved through: New discoveries + Enhancement of the recovery rate of the proved reserves;
- ✓ Maintaining and extending our gas reserves and resources represent a strategic priority !

The Latest External Independent Audit (as of Dec, 2021)

□ The external independent audit of our gas reserves and contingent resources for December 31, 2021 was completed at the end of Q2/2022 and reception of final report was on August 3, 2022;

□ The audit shows:

total Gas Reserves of 65.9 bcm (proved, probable, possible) total Gas Resources of 55.9 bcm (1C, 2C, 3C);

The external independent audit was performed by DeGolyer & MacNaughton, USA.

Exploration Activities

ROMGAZ

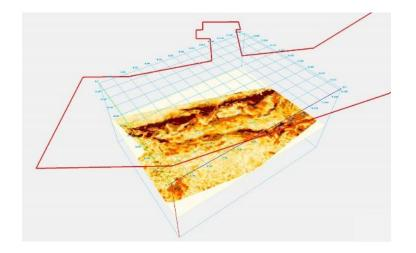
Q1/2023: Efforts to improve our Gas Resources Portfolio followed last year's achievements

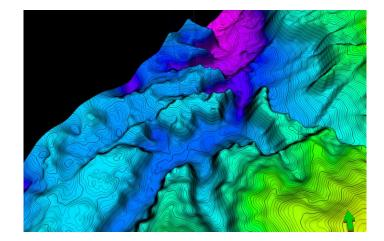
In Q1/2023, we continued the development of our onshore gas resources and reserves portfolio:

- □ We finalised drilling operations for 1 well total depth of 2,420 m, for which the production tests follow;
- □ Other wells are in drilling-works procurement process or in different stages (design, obtaining authorisations etc).

Main achievements recorded in the previous quarters included:

- Drilling works for 4 exploration wells, 1 production well and 9 technological installations completed in 2022;
- Recompletion, reactivation and capital repairs activities performed for a total number of 215 wells last year;
- □ 3D seismic data acquisition and processing completed in RG.07 Muntenia Centru (300 km2) and RG.06 Muntenia Nord-Est (350 km2).





Romgaz is currently in a 6-years exploration phase for its 8 Concession Blocks, as negotiated with ANRM (the extended exploration phase will last during Oct/2021 - Oct/2027).

Romgaz: Minimum Working Commitment agreed with the National Agency for Mineral Resources (ANRM) for the period Oct/2021 - Oct/2027

Seismic activities	3D seismic (km ²)	1,000
	No. of wells	36
Drilling	Drilling (meters)	92,000
Total investment	195	

Exploration Activities

ROMGAZ

Current Development Stage of our Main Natural Gas Discoveries

ON-SHORE:

CARAGELE DEEP: Ongoing exploration efforts to unlock the full potential of the project, both in terms of exploration and evaluation of previously discovered resources.

Current stage:

- □ "79 Rosetti" well abandoned after production tests;
- □ "78 Rosetti sidetrack" preparing to resume drilling to secure the appraisal target and test its flow potential;
- □ "76 Rosetti" in procurement procedures revision;
- □ 5 wells are in different stages of drilling preparations to further unlock the deep targets potential.

OFF-SHORE:

TRIDENT BLOCK: 12.2% working interest

Current stage:

- □ Seismic reprocessing finalized;
- On Sept 29, 2021, NAMR granted the exploration extension for Lira discovery resource evaluation-confirmation program for a 5 years period, divided in two stages, one mandatory and one optional, in order to justify development decision;
- Neptun Deep Perimeter: 50% share through the subsidiary ROMGAZ BLACK SEA LIMITED

Current stage :

- Preparation for the development of discovered commercial gas fields;
- □ Continuing the exploration works for the assessment of the energy potential of the Black Sea.

Overall:

- Concession Agreements in 8 onshore blocks for petroleum operations for 30 years, since Oct 1997;
- Plus 2 petroleum agreement for offshore E&P in the Black Sea (Neptun Deep with OMV Petrom and Trident with Lukoil).

We acquired 50% of Neptun Deep in the Black Sea, through ROMGAZ BLACK SEA LIMITED

On August 1st, 2022, ROMGAZ completed the transaction with ExxonMobil for the acquisition and transfer of all shares issued by ExxonMobil Exploration and Production Romania Limited (EMEPRL), representing 50% of the rights and obligations under the Petroleum Agreement for the East Area, Deep Water Zone, of the Black Sea XIX Neptun offshore block.

Shortly after the transaction was concluded, ExxonMobil Exploration and Production Romania Limited became ROMGAZ BLACK SEA LIMITED.

Romgaz' partner in the Neptun Deep Project in the Black Sea is OMV Petrom.

- □ Neptun Deep Project is the most important transaction in the Romanian energy sector in the past 30 years it ensures the country's energy security.
- □ For ROMGAZ, the transaction represents a historical milestone in the corporate transformation and development. We will extend our natural gas portfolio, increase production, and consolidate our position as top player on the Romanian and other European oil&gas markets.

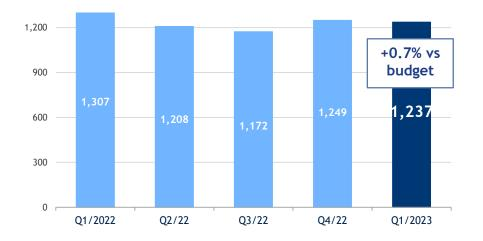
Next steps to follow: proceed to the development-production phase as soon as possible.

The SPA was concluded on May 3, 2022. Legal advisors of ROMGAZ were: Dentons and "Suciu Popa and Asociații". These companies performed an extensive legal due-diligence of the target company and its assets, and ensured legal consultancy during the SPA negotiation. Deloitte Romania provided assessment services of EMEPRL's participation, fiscal/financial due-diligence and fiscal assistance.

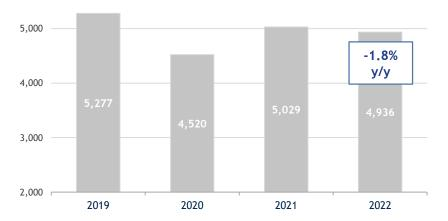
Romgaz shareholders approved the SPA on April 28, 2022, and the transaction - on Dec 10, 2021 respectively.

Natural Gas Production

Q1/2023: Strong Production levels, Steady Development Efforts



Romgaz: Quarterly production levels (million cm)



Romgaz: Annual Production - decline limited (million cm)

Q1/2023: Production exceeded the budget by 0.7%

- Gas production was higher by 0.7% than the budgeted level;
- □ The gas output recorded a decline of 5.4% compared to the high level reported in Q1 last year (recall that during 2022, output in Q1 topped the levels recorded in the other quarters);
- Compared to Q4, production in Q1/2023 adjusted by 0.9%.

An average annual production decline of 2.5% at the most represents a strategic objective, stated in our Development Strategy!

We continued investments in production facilities in Q1:

- □ We performed intervention works at 40 wells;
- We completed works at surface facilities to stream into production 5 wells, and are in progress with surface facilities for 14 wells.

We continue to take measures to support gas output:

- Workover and recompletion programs in inactive or low productivity wells;
- ✓ Continuous rehabilitation projects of the main mature gas fields;
- ✓ Measures implemented to optimize the gas field production;
- Completion of investment to extend the production infrastructure and connection of new wells to this infrastructure.

Gas Supply & Sales

ROMGAZ

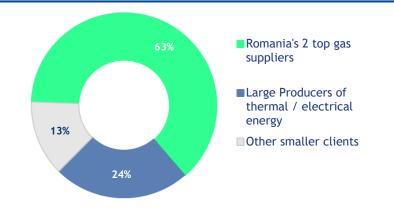
Q1/2023: Significant Position in the Market as regards Gas Deliveries



Romgaz: Market share in domestic consumption (%, million cm)

- For Q1/2023, we estimate a market share of 38% - higher by almost 3% compared to the same period of the previous year.
- We continue to hold a strong market share of almost 42% in consumption covered from domestically-produced gas in Q1/2023.

Romgaz: Top Clients in our portfolio (volumes of gas sold, Q1/2023)



- Gas trading since 2022 influenced significantly by: GEO no 27/2022.
- Based on current regulations, gas trading was achieved using 2 channels:

Bilateral Contracts, and

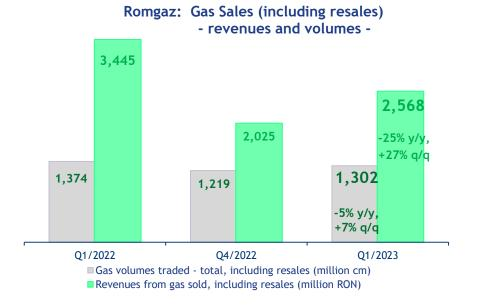
Commodity Exchange (centralized markets, 2022).

Portfolio breakdown reflects specific quarterly characteristics of gas demand

Gas Supply & Sales

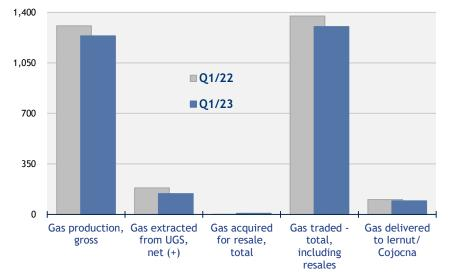
ROMGAZ

Q1/2023: Gas revenues influenced by the adjusting price environment



- □ Q1/2023: Gas Revenues accounted for RON 2,568 million, lower by 25% y/y, on volumes traded -5% y/y - as a result of the price environment and regulations;
- **Compared to Q4,** Revenues were up by 27%, on volumes sold +7% q/q.

Romgaz: Gas Chain Management (million cm) to meet seasonality and demand



- $\hfill\square$ Gas sales are generally peaking in Q1 and Q4
- Optimisation of our gas value chain is a priority;
- Management of gas flow from production to clients is important;
- □ We make continuous efforts to improve the gas sale strategy.

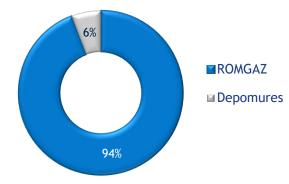
UPSTREAM SEGMENT CONTRIBUTION in Q1/2023: 92% in Revenue, and 95% in EBITDA

Underground Gas Storage

Romgaz Group: Romania's Largest Operator of UGS (Underground Storage) Facilities



ROMGAZ Group UGS Market share



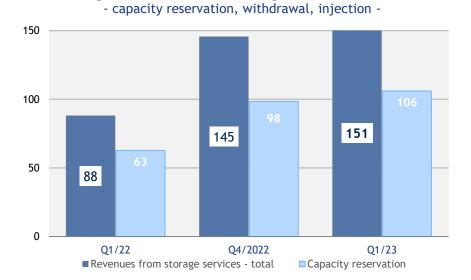
Romgaz Group: Underground Gas Storages at end - March 2023 - working capacities (mln cm/cycle) -				
Bilciuresti	1,310	Ghercesti	150	
Sarmasel	900	Balaceanca	50	
Urziceni 360				
Total Working Capacity: 2,770 mln cm				

- □ Romgaz Group operates 5 storage facilities, with a total working capacity of 2.77 bcm (total capacity of 3.97 bcm) Depogaz Subsidiary;
- □ Romgaz also owns 40% of Depomures (0.30 bcm), a JV with Engie;
- Storage activity not regulated any more by ANRE starting with April
 1, 2021; royalties of 3% of the operating revenues;
- □ Investment plans aim to extend the storage capacity and the extraction capacity in order to secure gas supply long-term.

Underground Gas Storage¹

ROMGAZ

Q1/2023: Higher UGS Revenues mostly due to Capacity Reservation

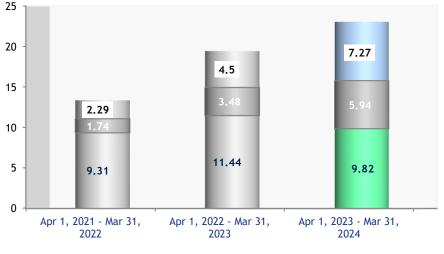


Romgaz: Revenues from Storage Services (million RON)

□ Q1/2023: UGS revenues increased by 71% compared to the same period of the previous year, to RON 151 million;

□ Capacity reservation accounted for a 70.4% weight in total UGS revenues, withdrawal for 26.3% and injection to 3.3%.

Romgaz: Storage tariffs (RON/MWh)



■ Capacity Reservation ■ Withdrawal ■ Injection

□ Storage tariffs for April 2023 - March 2024 increased to 23.03 RON/MWh - compared to 19.42 RON/MWh the year before.

¹ Consolidated figures

STORAGE SEGMENT CONTRIBUTION in Q1/2023: 4% in Revenue, and 3% in EBITDA

Electricity Production & Trading

ROMGAZ

"GAS to POWER" Investment: SGM approved the Settlement Agreement on May 10

Latest Developments:

- Shareholders approved on May 10 the Settlement Agreement between Romgaz and Duro Felguera;
- The procurement contract was signed in April to complete the works and commission the new power plant;
- Completion period is 16 months from the date of the works start order.

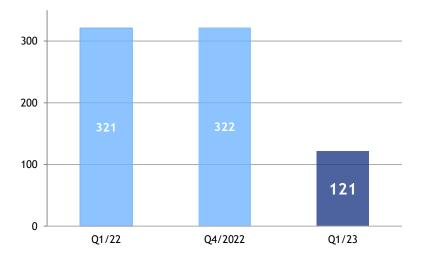
Investment Overview

- Gross electric power capacity: 430 MW;
- Gross electrical efficiency at nominal load: 56.4%
- Max emissions: NOx 50 mg/Ncm, CO 100 mg/Ncm;
- CCGT lernut benefits from a strategic positioning in the middle of the national electricity system;
- Main roles: cover national power consumption by acting in the wholesale and balancing markets, ensure ancillary services to the national system, eliminate network constrains in NW Romania;
- 25% of total eligible investment costs represent a non-refundable financing from the National Investment Plan;
- The plant consists of: 4 gas turbines + 4 recovery boilers for steam production with 3 pressure levels + 2 steam turbines.



Electricity Production & Trading¹


Q1/2023: Performance impacted by regulated prices



Romgaz: Revenues from Electricity (million RON)

□ Q1/2023: Revenues from Electricity were lower by 62% y/y, to RON 121 million as a result of regulated prices.

¹ Consolidated figures

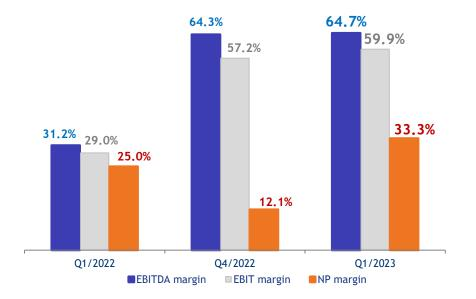


Romgaz: Electricity Production (GWh)

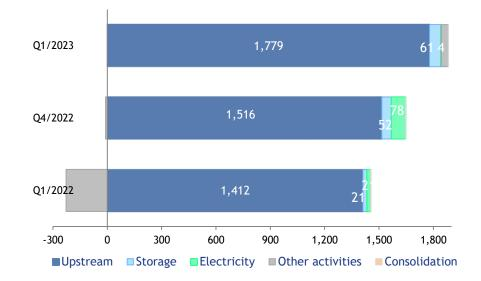
- □ Q1/2023: We produced 323 GWh of electricity, -6% compared to the previous period of last year;
- □ The old power plant is in operation with lower production capacity to make room for the new plant, and as a result of environmental requirements as well; only Unit #5 is in operation (200 MW).

ELECTRICITY SEGMENT CONTRIBUTION in Q1/2023: 4% in Revenue, and 0.2% in EBITDA

Q1/2023: Profitability rates are Substantial (EBITDA, EBIT rates almost double y/y)



Romgaz Group: Strong Profitability Margins



Romgaz Group: EBITDA by Segments (million RON)

- All profitability margins increased strongly in Q1 2023 compared to the last year, due to the favorable effect of lower tax expenditures as a result of the adjusting gas prices.
- □ The bulk of EBITDA is generated by the core segment Gas Upstream which contributed with RON 1,779 million in Q1/2023;
- □ Change of segments reporting: Starting H1/22, gas deliveries intra-segments were accounted for at market prices compared to the cost method applied before (segments' results were restated, no impact on global results); Starting Sept 1st, 2022, GEO no 119/2022 applies (transfer price of 100 RON/MWh).

Financial Performance

ROMGAZ

Q1/2023: Solid Bottom Line and Strong Profitability

(Summary Q1/2023 (vs Q1/20	22)	
	Revenues - total	2,909 million RON (\> 26%)	
	EBITDA	1,882 million RON (↗53%)	
	Net Profit	970 million RON (∖≥1%)	
	EBITDA margin	64.7% (↗)	
	NP margin	33.3% (↗)	
\			

- □ We reported Revenues of RON 2.9 billion in Q1/2023, 26% lower y/y, as a result of the adjusting-price environment
- □ Main tax expenses decreased by 49% y/y altogether, split as follows:
 - Windfall tax: RON 477 mln (Q1/22: RON 1,843 mln);
 - Royalties: RON 150 mln (Q1/22 : RON 461 mln);
 - Solidarity contribution: RON 538 mln.
- □ Net Profit was roughly stable at RON 0.97 billion, and the net margin was substantial at 33.3% in Q1/2023.

Million RON	2020	2021	2022	Q1/22	Q1/23	%change
Revenues - of which	4,075	5,853	13,360	3,926	2,909	-25.9%
Gas Production	3,293	4,713	11,292	3,442	2,549	-25.9%
Gas acquired for resale	16	330	15	0	19	
Storage	375	260	469	88	151	71.29
Electricity	189	322	1,331	321	121	-62.2
Other services	176	166	173	52	51	-1.8%
Other income	25	170	80	17	76	339.8
Cost of commodities sold	(19)	(282)	(184)	(9)	(20)	122.0
Changes in inventory	(16)	75	(2)	(52)	(62)	19.9
Raw materials	(58)	(81)	(118)	(25)	(26)	5.0
Exploration expense	(27)	(1)	(60)	(1)	(0)	
Headcount expense	(767)	(767)	(846)	(158)	(199)	26.1
Other gains and losses	(7)	23	(9)	(3)	7	
mpairment losses on trade receivables	18	350	(55)	12	16	35.3
Associate's result share	1	0	2	0	1	
Other expenses	(1,158)	(2,539)	(7,613)	(2,476)	(814)	-67.1
EBITDA	2,051	2,785	4,532	1,227	1,882	53.5
EBITDA margin	50.3%	47.6 %	33.9 %	31.2%	64.7 %	
D&A	(672)	(686)	(550)	(89)	(140)	57.2
EBIT	1,379	2,099	3,982	1,138	1,742	53.2
EBIT margin	33.8%	35.9 %	29.8 %	29.0 %	59.9 %	
Net Interest income	48	58	177	32	51	60.6
PROFIT BEFORE TAX	1,427	2,157	4,154	1,169	1,785	52.7
ncome tax	(179)	(242)	(1,608)	(190)	(815)	329.8
NET PROFIT	1,248	1,915	2,547	980	970	-1.0
Net margin	30.6%	32.7%	19.1%	25.0%	33.3%	

All figures are consolidated

Financial Performance

Q1/2023: Our Balance Sheet continues to be robust

ROMGAZ

- At end-March 2023, total cash position amounted to RON 3,616 million (cash, bank depos and government's treasury bonds);
- On March 30, ROMGAZ signed a credit facility agreement in the amount of EUR 325 million in order to partially finance the acquisition of Neptun Deep Project in the Black Sea.

Romgaz: Selected Cash Flow Items

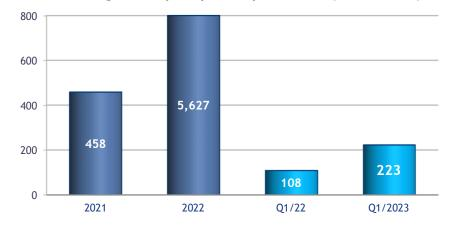
Million RON	2021	2022	Q1/23
Net profit for the period	1,915	2,547	970
Operating Cash Flow before Δ WC and Income tax	2,476	4,650	1,936
Movements in working capital	325	(782)	(104)
Net Cash flows from operating activities	2,568	3,452	1,824
Net Cash flows from investing activities	1,193	(5,130)	(3,001)
Net Cash flows from financing activities	(597)	(18)	(81)
Net change in cash and cash equivalents *	3,163	(1,697)	(1,258)

* This line reflects only the change in "Cash and equivalent" (i.e. bank accounts with maturity lower than 3 months) Romgaz Group: Selected Balance Sheet Items

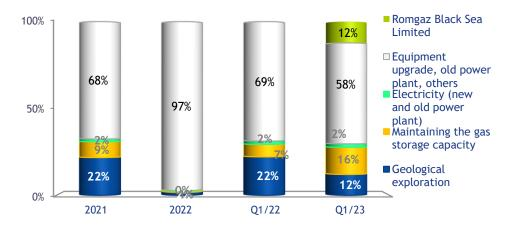
Million RON	Dec 31, 2020	Dec 31, 2021	Dec 31, 2022	Mar 31, 2023
Total non-current assets, thereof	5,943	5,565	10,422	10,458
Tangible assets	5,613	5,241	5,039	5,082
Other intangibles	15	16	5,140	5,140
Investment in associates	26	26	29	29
Deferred tax asset	275	270	199	192
Other financial assets	5	6	6	6
Total current assets, thereof	3,319	5,728	3,906	5,418
Inventories	245	305	284	222
Trade and other receivables	593	1,352	1,374	1,368
Other financial assets - govt securities and bank depos (+3mo maturity)	1,996	418	100	2,991
Cash and equivalents	417	3,580	1,884	625
Other assets	68	68	265	212
Total assets	9,261	11,293	14,328	15,877
Shareholders' Equity				
Share capital	385	385	385	385
Reserves	2,252	2,999	3,579	3,579
Retained earnings	5,150	5,597	6,112	7,082
Total Shareholders' Equity	7,787	8,981	10,077	11,047
Non-current liabilities, thereof	812	807	1,743	1,660
Borrowings	-	-	1,126	1,045
Provisions	539	413	211	213
Deferred income	136	230	230	230
Retirement benefit obligation	129	156	169	164
Current liabilities, thereof	662	1,505	2,508	3,170
Trade payables and other liabilities	89	71	110	101
Contract liabilities	81	204	263	99
Current tax liabilities	60	52	1,177	1,986
Provisions	156	237	321 322	400 322
Borrowings Other liabilities	- 264	- 939	322 312	322
Total liabilities	1,474			
	-	2,312	4,251	4,830
Total equity and liabilities	9,261	11,293	14,328	15,877

Investments¹

Q1/2023: Capex - to support the Group's Development







Romgaz Group: Capital Expenditures (RON million)

- □ Investments of ROMGAZ Group amounted to RON 223 million in Q1/2023, as follows:
 - Drilling works for 1 well completed, with 2,420 metres drilled;
 - Surface facilities finalized to stream in production 5 wells, and other are in progress to stream in production 14 wells;
 - Intervention works at 40 wells 19 wells at Medias Branch and 21 wells at Tg. Mures Branch;
 - Modernisation of storage equipment;
 - Romgaz Black Sea Limited capex of RON 27 million.
- □ Investments in Q1/2023 were financed from the company's funds and bank loans.
- □ Transaction related to Neptun Deep Project was completed in Q3/2022, and the acquisition price was RON 5,119 million.

ROMGAZ

Strategic Objectives - Headlines

1. We continue to develop the portfolio of resources focused on mitigating climate changes effects, centered on resilient hydrocarbons and on operational safety and reliability

- Minimum 10% reduction of carbon, methane and other gas emissions (10-10-10)
- Annual natural gas output decline below 2.5%
- EBITDA margin between 25-40%
- ➢ ROACE ≥ 12%

2. Electricity and energy with low CO2 emissions with large scale use of renewable energy sources, seeking opportunities on the hydrogen market and developing a portfolio of gas clients to complete such low CO2 emission energy

3. Digital transformation of the company and supporting innovations to approach new customer interaction methods, to increase efficiency and to support new development directions

Net zero CO₂ emissions by 2050 !

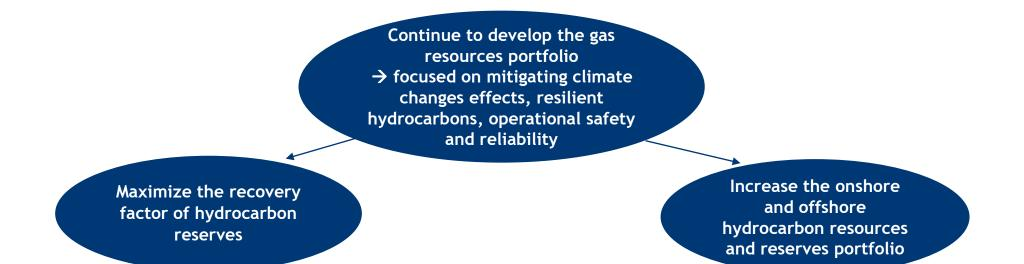


4. Create long-term relationships with equal profitability for both the market and social environment

Romgaz Group Strategy 2021-2030

ROMGAZ

Develop the Gas Resources Portfolio - focused on Climate Changes, Safety and Reliability



Currently: 16 commercial fields secure ~56.4% of the annual production, structured by 9 projects; multidisciplinary teams; significant production expertise

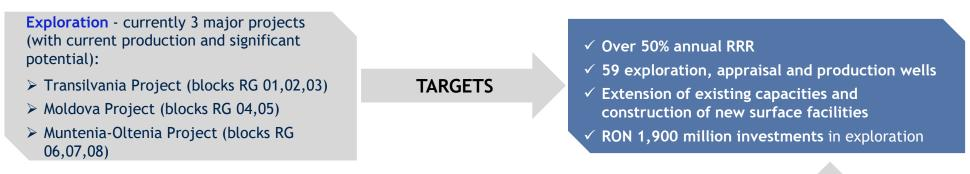
TARGETS: Extend production period for mature gas fields; Reduce emissions and increase efficiency of gas production surface facilities.

- ✓ Technical, economic and management strategies to maximize production and increase recovery factor of gas reserves on profitability basis
- ✓ Rehabilitation projects in mature fields
- ✓ Drill and streamline to production min 21 wells in undrained areas
- ✓ Annual gas production decline below 2.5%.

- Exploration-development-production activities in gas fields under concession
- □ OFFSHORE gas exploitation in the Black Sea / taking under concession of new gas blocks:
 - Neptun Deep Project acquisition of 50% of rights and obligations in XIX Neptun Deep block in the Black Sea from Exxon (completed on August 1, 2022)
 - Trident Project (12.2% share of EX-30 Trident block

Develop the Gas Resources Portfolio - focused on Climate Changes, Safety and Reliability

C Exploration-development-production activities in gas fields under concession



Zonal studies to include re-evaluation of 3D geological models to identify new acumulations

- RG04 Moldova Nord Project High production potential, outlined in Sarmatian production units
 - · Assess and stream into production discoveries identified in the South area
 - We will drill min 3 appraisal wells and analyze the potential of some possible adjacent accumulations that could be integrated in the development concept of the area
- > RG06 Muntenia NE main projects:
 - **Caragele Project** Mesozoic (high depth, successful 3D seismic): drill over 20 exploration, appraisal and production wells, develop existing infrastructure and build new surface facilities.
 - **Snagov Project:** exploration appraisal activity in progress; construct surface infrastructure to stream into production wells that tested positive for hydrocarbons with commercial potential (over 800 thousand m3/day)

Romgaz Group Strategy 2021-2030

Sustainable Energy / Commercial Portfolio and Business Diversification

Electricity and Energy with Low CO2 Emissions

- Production of photovoltaic energy minimum of 180 MW capacities, a 60 MW solar park to be operational by the end of 2023
- Assess the feasibility to construct new gas-fired power plants including use of green energy and hydrogen (possible locations Halânga, Mintia, Constanța) - subject to secure financing / access grants

Assessment of feasibility and implementation of power plants projects (greenfield or brownfield) - by Romgaz or in partnership(s)

Assessing the feasibility to book capacity in gas-fired power plants, with Romgaz keeping the title on natural gas and on resulting electricity

Business Diversification

- Green/brown field projects in the distribution sector
- Methanol and olef production units, potentially in partnerships (with opportunity / feasibility studies)
- > Gas to Power projects to exploit marginal/isolated natural gas reservoirs
- Hydrogen production for the use of final customers (assessment and feasibility studies), potentially in <u>partnerships</u>

Commercial Portfolio Diversification and Market Share Increase

Increase domestic market share by min 3% by 2025 to maximize the added value

- Attract large end-customers in the wholesale market;
- Access retail clients in the supply market
- Develop the trading activity

Regional sale of products: 2 offices in EU neighboring countries, to develop energy trading activity

ROMGAZ

Decarbonization Policy / Digital Transformation of the Group / Social Responsibility

Decarbonization Policy

Min 10% reduction of carbon, methane & other gas emissions by 2030 (10-10-10, vs 2020)

- Implement a Nox emissions management system, including reducing gas emissions during well testing operations
- Electrically-driven drilling rigs, use of flow-back closed systems at technological well groups
- > Reduce flare gas through methane capture systems and methane added value solutions
- 10% reduction of technological gas consumptions
- Modernize equipment and facilities, sustainable gas production
- Energy with low CO2 emissions, seek opportunities on the hydrogen market
- Assess the feasibility to inject CO2 in depleted gas reservoirs to secure future carbon storage services

NetZeRomGAZ in our business - to reach net zero CO2 emissions by 2050

Digital transformation of the Group

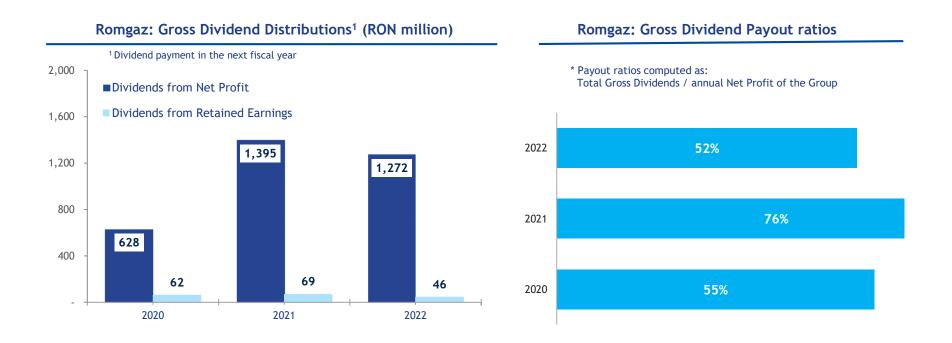
Management, control and automation of production infrastructure to optimize equipment operation under safe and reliable conditions, with low environment impact

- SCADA the project will implement a centralized system real time monitoring, control and reporting
- > Extended data network capacity and diversified electronic services

Social Responsibility Engagement

Win-Win relationships with the market and social environment

SGM in April approved a Gross Dividend of RON 3.42 / share (52% Payout Ratio)



□ The annual SGM, that was held on April 26, approved a total Gross Dividend of RON 3.42 / share (of which: RON 3.30 from the 2022 Net Profit and RON 0.12 from equity reserves); registration date is July 6 (ex-date: July 5);

□ Majority state-owned companies are required to distribute at least 50% of the annual NP in the form of dividends to recorded shareholders.

Why to Invest in Romgaz Shares

> Operational excellence / robust margins	EBITDA margin of 65%, EBIT margin of 60% and Net Profit margin of 33% in Q1 2023
Minimum dividend payout ratio required is 50%	Gross Dividend payout ratio of 52% for 2022 (computed as Total Gross Dividends per 2022 Net Profit of the group). Minimum required level is 50%.
> Net cash reserves	We recorded total cash&equivalent of RON 3.6 bn at Mar 31, 2023 Cash ¹ / Market capitalisation = 25% (share price on May 8, 2023)
Top gas producer in Romania and one of the largest in the region as well	Favorable market share in terms of gas production in Romania Main operator of the Underground Gas Storages in Romania Holder of large gas reserves among European countries
Strong gas reserves portfolio - expected to improve with the Neptun Deep Project	We completed the transaction for the acquisition of 50% of the rights and obligations in Neptun Deep block. The partnership is expected to improve our gas reserves portfolio and the group's profitability as well.
Diversification of investment projects	We will complete the new power plant to strengthen position on the electricity market; also we plan to diversify our investment portfolio in order to increase profitability
Romgaz issued its Strategy for 2021-2030	Romgaz Strategy for 2021-2030 includes a sustainable increase of added value for the company, employees and shareholders
Strong management team, skilled workforce	Management team has significant expertise in the sector, headcount is strongly committed

Dan Dragoș Drăgan **BoDs Chairman**

Dan Dragos Dragan - was appointed member of the Romgaz Board of Directors, with a 4-year mandate, starting on March 16, 2023.

Expertise of Mr. Dan Dragos includes positions such as Romgaz Board Chairman (since 2021), Secretary of State within the Ministry of Energy / Ministry of Economy, Energy and Business Environment (since 2020), Energy development counselor of Uzinsider General Contractor SA (2017-2020), General Manager of Repower Furnizare Romania SRL (2007-2017). He holds a University Degree in Economy.

Marius Aristotel Jude Executive member

Marius Aristotel Jude - was appointed member of the Romgaz Board of Directors, with a 4-year mandate, starting on March 16, 2023. Expertise of Mr. Marius Aristotel Jude includes positions such as Deputy CEO of Romgaz (since 2022), CEO of Romgaz (2021-2022), Board member of Romgaz (since 2019, 2018-2019, 2016-2017), Secretary of State for the Ministry of Energy (2015-2017), Board member of Depomures SA (2010-2014) and of Amgaz SA (2009-2015). He also held other management positions in Romgaz. He holds an MBA awarded by

Conservatoire National Des Arts Et Metiers, Paris, and a University Degree in Law.

Gheorghe Silvian Sorici

Chairman of the Audit Committee, Chairman of the Nomination and Remuneration Committee Independent

Gheorghe Silvian Sorici - was appointed member of the Romgaz Board of Directors, with a 4-year mandate, starting on March 16, 2023.

Experience of Mr. Gheorghe Silvian Sorici includes positions such as Board member of Romgaz (2021-2023). Manager / Project Manager of Sobis Solutions SRL (since 2006), Director within Covtex - Feizy SRL (1999-2006), Director / CFO of Covtex SA (1997-1999). He holds a University Degree in Economy.

Marius Gabriel Nut Independent

Marius Gabriel Nut - was appointed member of the Romgaz Board of Directors, with a 4-year mandate, starting on March 16, 2023.

His professional experience includes different positions such as Board member of Sala Polivalentă SA and Cluj Innovation Park SA (since 2022), CFO of Sanex SA (since 2018), CFO and Operation Manager of CARRION Expedition SRL (2016 - 2018),Financial Manager of Emerson SRL (2012-2016), Financial Auditor at Ernst & Young Assurance Services SRL (2008-2012).

He holds an Executive MBA awarded by WU Executive Academy and by University for Economy and Business in Vienna, and a Master Degree in "Audit & Accounting Convergence".

Elena Lorena Stoian Independent

Elena Lorena Stojan - was appointed member of the Romgaz Board of Directors, with a 4-year mandate, starting on March 16, 2023. Her professional experience includes positions such as Founding / Lead Attorney of SCA Stoian si Asociatii, and of SCA Stoian Predoiu si Asociatii (since 2016), Lead Attorney with Marian Catalin Predoiu (2013-2015), Attorney / Associate Attorney / Lead Associate Attorney at SCA Deleanu si Asociatii (2000-2013), Lead Insolvency Practitioner at National Union of Insolvency Practitioners (since 2007). She holds a Master Degree in "Business Law in the European Context", and a University Degree in Law.

Botond Balazs

Chairman of the Strategy Committee

Balazs Botond - was appointed member of the Romgaz Board of Directors, with a 4-year mandate, starting on March 16, 2023. Experience of Mr. Balazs Botond includes positions such as Board member of Romgaz (since 2019), Board member of Meditur SA (since 2018) and of Eco-Sal SA (2016-2021), Head of Legal Department of Romgaz (2019) and Legal counsellor of Romgaz (2011-2019). He holds Master Degrees in "Private Law Institutions" and in "Management and Public Policies", and a University Degree in Law.

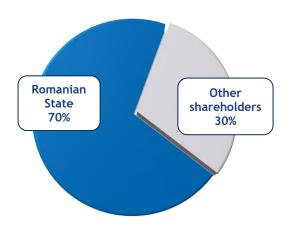
Răzvan Brasla Independent

Răzvan Brasla - was appointed member of the Romgaz Board of Directors, with a 4-year mandate, starting on March 16, 2023. professional experience His includes positions such as Managing Partner & Senior Project Management of BLOOM Project Management SRL (since 2022), General Manager of BG Capital Invest SRL (since 2019), of MCKINSEY Facility SRL (since 2015) and of Business Development Industry SRL (2008-2018). He holds a Master Degree in Economy, and a University Degree in Marketing.

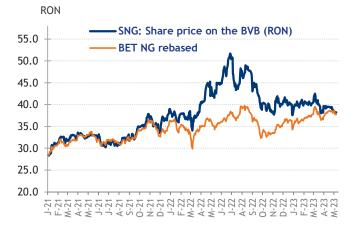
Shareholding Structure and Stock Performance

ROMGAZ

Romgaz: Among Blue-chips on the Domestic Capital Market

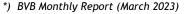


12-Month: Share Price Performance on the BVB				
Period	Min (RON)	Max (RON)		
Q2/22	40.35	51.70		
Q3/22	38.80	50.90		
Q4/22	37.55	41.90		
Q1/23	38.00	42.50		
12M Total Traded Value (Q2/22 - Q1/23):				
518 million RON or 0.4 million EUR/day				



- □ Shareholding structure: the Romanian State (Ministry of Energy) majority shareholder 70%, Free Float 30% (shares traded on the BVB and GDRs traded on the LSE)
- Romgaz ranks the 2nd largest domestic stock traded on the BVB*) mkt cap of EUR 3 bn
- □ The 4th most traded stock on the BVB **)
- □ Included in BVB's main indices (weighing 27% în energy and utilities BET-NG index, and between 7%-9% in BET, BET-XT, BET-TR, ROTX)

Total no of shares: 385.42m



**) Based on BVB's latest 6M trading statistics.





Financial Calendar 2023

Feb 28: Release of the 2022 Preliminary economic-financial results Mar 01: Conference call with financial analysts and investors

April 26: SGM to approve the "2022 BoDs Report" April 27: Release of the "2022 BoDs Report"

May 12: Release of the Q1 2023 economic-financial results May 15: Conference call with financial analysts and investors

Aug 11: Release of the H1/Q2 2023 economic-financial results Aug 16: Conference call with financial analysts and investors

Nov 15: Release of the 9M/Q3 2023 economic-financial results Nov 16: Conference call with financial analysts and investors

E-mail: investor.relations@romgaz.ro

Investor Relations Department:

Manuela Ogrinja, CFA Alexandra Posea Mihnea Dinescu

Capital Market Department:

Adina Ștefănescu Simona Banea Cristina Hulpus Anca Deac

Thank you for your attention!